BABES-BOLYAI UNIVERSITY, CLUJ-NAPOCA FACULTY OF PSYCHOLOGY AND EDUCATIONAL SCIENCES DEPARTMENT OF SPECIAL PSYCHOPEDAGOGICS

Doctoral Thesis Abstract

Autostereotypes and Heterostereotypes In Sensory Impaired Students

SCIENTIFIC COORDINATOR

PhD CANDIDATE

Prof. univ. dr. Vasile-Liviu Preda

Amalia-Sanda Gal

Cluj-Napoca 2011

Introduction	4
Theoretical Section	
Chapter I. Theoretical Considerations on Students with Sensory Deficiency	8
1.1. Definition, Terminology, Classification And Etiology	8
1.1.1. Auditive Deficiency	9
1.1.2 Visual Deficiency	15
1.2. Characteristics of the Psychical and Emotional Life of Students With Sensory	
Deficiency	20
1.2.1. Characteristics of the Psychical and Emotional Life of Students With Auditive	
Deficiency	20
1.2.2. Characteristics of the Psychical and Emotional Life of Students With Visual	
Deficiency	31
1.3. Particularities of Identity Development In Students With Sensory Deficiency	37
Chapter II. The Concept of Self in Students with Sensory Deficiency	43
2.1. Self Image In Students with Sensory Deficiency	43
2.2. Self Perception.	47
2.3. Self-Esteem.	51
2.3.1. Definition, characteristics,theories	51
2.3.2. The Sources of Self-Esteem In Students With Sensory Deficiency	56
Chapter III. Social Perception and Attitude towards People with Deficiencies	68
3.1.Social Perception towards People with Deficiencies	68
3.2.Attitude towards People with Sensory Deficiency	75
Chapter IV. Conceptual Models of Stereotypes and the Process of Stereotyping	80
4.1. Definition, Theoretical Perspectives.	80
4.2. Origin, Nature and Influence of Stereotypes	84
4.3. Stereotypes as Instruments of Interpretation and Reasoning	88
Research Section	
Chapter V. Evaluation Methods of Stereotypes	93
5.1. Psychosocial Implications of Stereotypes	93
5.2. Measuring Methods of Stereotypes	112
5.2.1. Direct Measuring Methods of Stereotypes	112
5.2.2. Indirect Measuring Methods of Stereotypes	115

5.3. Study	1. Autostereotypes and Heterostereotypes in Students with Visual and	nd Auditive
Defici	ency	118
5.3.1. Resear	ch Methodology	118
5.3.1.1.	Objectives and Hypotheses of the Research	118
5.3.1.2.	Participants	119
5.3.1.3.	Instrument	119
5.3.1.4.	Procedure	120
5.3.2. Data A	nalysis and Interpretation	121
Chapter VI.	The Concept of Self in Students with Sensory Deficiency	135
6.1. Stereo	types and the Self-Concept – Complex Relations	135
6.2. Study 2	2. The Self-Concept in Students with Sensory Deficiency	142
6.2.1.	Research Methodology	142
6.2.1.1.	Objectives and Hypotheses of the Research	142
6.2.1.2.	Participants	143
6.2.1.3.	Instrument	144
6.2.1.4.	Procedure	146
6.2.2.	Data Analysis and Interpretation.	147
6.2.2.1.	Data Analysis	147
Verific	cation of Tennessee Self Concept Scale Accuracy	147
Verific	cation of Research Null Hypotheses	148
Structi	ural Analysis (identity – contentment – behaviour) of the Self (physi	ical, moral
person	nal, social, of the family) and of the Self Concept	156
Result	s Analysis in TSCS According to Age	168
Result	s Analysis in TSCS According to Gender	172
6.2.2.2.	Results Interpretation.	178
Chapter VII.	Conclusions, Value, Limits and Research Perspectives	183
Bibliography	······································	188
Appendixes .		206
Appendix 1. 0	Questionnaire of Psychomoral Traits	207
Appendix 2.	The Tennessee Scale for Measuring the Self Concept	209

Keywords: Sensory deficiency, autostereotypes, heterostereotypes, students, self-concept, self-esteem.

This doctoral thesis comprises 36 tables, 6 charts and 2 diagrams.

The topic of the thesis can be approached from the point of view of the following social disciplines: social psychology, general psychology, cognitive psychology, psychopedagogy, sociology etc.

The evidence of deficiency affects an individual not only in a personal sense, but also from the point of view of his relations with the others around him, affecting the representations on the social group level and increasing the differences between "they" and "we". People with deficiencies/disabilities are labelled, categorized. This means not only designating the type of deficiency that person has, but also assigning a set of characteristics which are usually referred to the group that person belongs to (stereotyping).

Therefore, it becomes interesting to observe the way in which members of different social groups are representing their own group (autostereotype), or other groups (heterostereotype).

Hence, this doctoral thesis is structured around these concepts.

The content of this thesis is organized in two sections. The theoretical section comprises the underlying of the research (the first four chapters). It refers to the notion of students with sensory deficiency (hearing deficiency and visual deficiency), the self-concept in people with deficiencies, social representations and attitude towards them and it also synthesizes the main theories and conceptual models of stereotypes.

Starting from specialized studies, this work wants to identify stereotypes in students with sensory deficiency, to underline their content and relations, to determine the structure of the self-concept in students with hearing and visual deficiencies, to point the existence or negation of differences of the self-concept between the two categories and to establish the level of self-esteem of the above mentioned categories.

Therefore, the research section comprises two studies. The first study includes the comparative analysis of autostereotypes and heterostereotypes in students with hearing and visual deficiencies, and the second study implicates the determination of self-concept structure, implicitly the identification of the self-esteem level in students with deficiencies. Each study is preceded by an introductory theoretical part, in which I synthesized the psychosocial implications of stereotypes, the evaluation methods and also the complex relations which could arise between stereotypes and the self-concept.

As for the methodological part, and also the data description and analysis, I combined the quantitative and qualitative approach, taking into consideration the nature of the social subject I deal with and the instruments I use.

The writing of this doctoral thesis had several stages: a. Determining the research topic based on the specialized literature; b. Formulating the research objectives and hypotheses; c. Describing the participants, the instruments used and the working procedure; d. Applying the research instruments to the selected subjects; e. Quantitative and qualitative analysis of the data; f. Formulating the conclusions, the theoretical-applicative value of the study, the limits of the research and possible new directions of research.

Chapter I. Theoretical Considerations on Students with Sensory Deficiency contains information regarding the terminology used in psychopedagogy literature for the subject of people with sensory deficiency (hearing deficiency and visual deficiency), definitions of these types of deficiencies, classification according to different criteria and the main causes which can determine their occurrence.

Analyzing the specific of the psychical and emotional processes in students with sensory deficiency, we can distinguish a series of characteristics, particularities and major implications regarding the relations between these students and the surrounding world, the attitude towards themselves and also the development of their identity.

In children with disabilities, the insufficient cognitive, motivational, emotional and volitional development has negative effects in the development of their identity. The structures of the psychical system (including identity) do not develop normally and do not structure as standard models for adapting and elaborating superior behaviour.

Chapter II. The Concept of Self in Students with Sensory Deficiency describes the formation and development of this concept, starting from the idea that self-perception, self-image and self-esteem are the component parts of the self-concept, which can be regarded as an organized system of self-structures.

There are numerous definitions of the self-concept, but all of them have a common point: the perception of one's own characteristics, the physical, psychical and personality traits, their evaluation and the type of reference to the social groups from that individual's sorroundings.

In people with deficiencies, some elements from their personality – self-image and self-esteem – gain a certain importance and influence the relations with others.

Self-image means being aware of "who I am" and "what I am capable of". Self-image influences both the world around and personal behaviours.

Self-esteem is in strong relation with self-image. Self-esteem refers to the way in which we evaluate ourselves, how "good" we consider ourselves as compared to our own expectations or to others.

The social relations are also a condition of self-esteem. People tend to selectively perceive and interpret information, the positive and negative feedback of a certain environment related to a high or low level of self-esteem. The ones with a low self-esteem perceive and interpret much more often the negative feedback, as related to their level of self-esteem.

Chapter III. Social Perception and Attitude towards People with Deficiencies describes the way in which stereotype representations allow us to relate a certain psychomoral and behavioural profile to the members of a specific group, or help us know whom we should value or disdain, and all these things without ever having verified the weight of these clichés (Sillamy, 2000). Moreover, we structure our social identity and the characteristics we have in commone with others based on (auto)assigned traits (Lungu, 2004).

Some authors consider that the statute of people with deficiencies "derives from the attitude of the society towards deficiency and deficient people, because this attitude creates a certain social image of man, an image invested with full value within the society" (C. Enăchescu, 1996 b, p.188). Deficiency is as well expressed through certain attitudes and the compensation also involves the existence of particular attitudes.

Chapter IV. Conceptual Models of Stereotypes and of the Process of Stereotyping synthesizes the main approaches of stereotypes from different point of views.

The specialized literature has shown special interest in studying stereotypes from different perspectives, which can be grouped in two main categories: approaches related to the theory of social identity, mostly declared by the European research, and the social knowledge perspectives, claimed by the American research. Instead, there is a relatively small number of works in which stereotypes have been analysed in people with deficiencies, especially sensory deficiencies.

Taking into consideration the historical evolution of stereotypes, there are three approaches to be mentioned: the psychodynamic approach – the conflict theory based on individual processing – deals with prejudice more than with stereotypes; the socio-cultural approach analyses terms like acquisitions and stereotypes transfer, claiming that these stereotypes influence the behaviour and the social conflict approach, which emphasizes on social players in contrast with the individual.

Stereotypes are defined either as a set of convictions (Leyens, 1994) or beliefs (Drozda, Senkowska, 1999), or as a system of perceptions, opinions and expectations (Băicianu, 2004), as a perception of ecquivalence (Doise, 1999) or positive/negative reasoning (Gavreliuc, 2006).

In any of these cases, the authors mentioned above agree that stereotypes are shared by a group and concern the members of another social group without taking into consideration the individual differences inside the group (Schaefer, 1989, apud Ivan, 2006 p.185). At the content level, stereotypes simultaneously integrate personal characteristics (identity) and behavior tendencies.

The modern research abandons the idea that stereotypes are simplifying errors, rigid perceptual schemes (Stănculescu, 2000, p.78). Allport (1954) talks about the germ of truth referring to the content of certain stereotypes.

In my research work, I chose the socio-cultural perspective.

The first study, **The Comparative Analysis of Autostereotypes and Heterostereotypes in Students with Hearing and Visual Deficiencies**, is preceded by an introductory part in which I describe the psychosocial implications and the main evaluation methods of stereotypes. There are a series of factors which lead to the appearance of stereotypes and once they appear, various processes contribute to their continuous existence. Usually, the same processes which contribute to their appearance also contribute to their continuance.

Research Methodology

Objectives and Hypotheses of the Research

The students with visual deficiencies and those with hearing deficiencies are part of two socially distinct groups. The objectives of this study are:

- The specification of stereotypes in students with this type of deficiency;
- > The identification of the content of autostereotypes and heterostereotypes in students with visual deficiencies;
- The identification of the content of autostereotypes and heterostereotypes in students with hearing deficiencies;
- The comparative analysis of stereotypes in students with visual and hearing deficiencies, and also the content analysis of the autostereotypes and heterostereotypes in both categories.

Because of the different type of sensory deficiency in this category of students, which supposes different ways of adjustment and relation with the environment, I assume that the content of autostereotypes and heterostereotypes is also different in the categories mentioned above.

Therefore, I begin this study from the following hypotheses:

- 1. There is a content difference between autostereotypes in students with hearing deficiencies and autostereotypes in those with visual deficiencies.
- 2. There is a content difference between the characteristics the students with hearing deficiencies set out for those with visual deficiencies (heterostereotypes) and the characteristics the students with visual deficiencies set out for those with hearing deficiencies.
- 3. Inside each group of children with sensory deficiency, there is qualitative difference between autostereotypes and heterostereotypes, in the sense of a positive content of autostereotypes and a negative content of heterostereotypes.

Participants

For this study, the participants were students from the High School for Hearing Impaired Children and also from the High School for Visually Impaired in Cluj-Napoca.

Deficiency Type	Total	Age	Sex
	Number		
Hearing Impairment	72	13-20	39 girls
		(16,6)	33 boys
Visual Impairment	65	13-22	33 girls
		(18,11)	32 boys

Instruments of Research

The data based on which I identified and described the autostereotypes and heterostereotypes in visually impaired and hearing impaired students were collected through a questionnaire of psychomoral traits specially made for this study. The questionnaire is composed of 36 psychomoral traits, with an equal number of positive (quality) and negative (flaw) traits, randomly distributed (Appendix 1). The students had to check five traits they considered as being representative for the visually impaired students group, respectively for the hearing impaired students group.

Procedure

Items establishing stage. Both groups were given the task to enumerate five representative characteristics for the group they are part of.

Items selection stage. All the traits obtained from the participants of this study were gathered in one single list and analysed from the content point of view. From the initial list, I excluded the synonyms and the traits that were specific only for one category of deficient

people and nonspecific for the other (eg. "developed hearing"). I retained all the traits with the same degree of comprehensibility and abstractiveness, in other words with approximately the same frequency of usage in Romanian. In this sense, I worked with the Romanian Explanatory Dictionary (1996). At the end of the study, I kept the first 36 psychomoral traits enumerated by the students, in a frequency descendent order, taking into consideration an equal number of positive and negative traits. Therefore, I obtained a questionnaire of 36 psychomoral traits, of which 18 are positive and 18 are negative.

Application of the psychomoral traits questionnaire. The psychomoral traits questionnaire has been identically applied to students with sensory deficiency. In order to identify both autostereotypes and heterostereotypes, the students had the task to check five traits they considered representative, first for the group they are part of, and second for the other group. In the case of the children with ablepsia, the questionnaire has been read and filled individually for each student by the examiner.

Data Analysis and Interpretation

In order to illustrate the autostereotype in hearing impaired and visually impaired students, I calculated the answers frequency for each of the 36 psychomoral traits, 18 positive and 18 negative, and I included them in the Psychomoral Traits Questionnaire.

Table V.1. Autostereotype in visually impaired students.

Visually impaired students are:	Frequency	Visually impaired students are:	Frequency
Ambitious	36	Unadapted	14
Smart	35	Patient	14
Attentive	33	Hard working	14
Calm	31	Complaisant	13
Brave	29	Unsociable	13
Creative	25	Inferior	13
Shy	21	Cautious	12
Dependent	21	Confident	11
Polite	20	Deficient	11
Faithful	20	Beautiful	8
Neat	20	Underdeveloped	7
Friendly	20	Aggressive	7
Solitary	18	Strong	7
Ill	17	Incapable	7
Worthy	16	Liars	5
Sad	16	Vindictive	0
Integrated	15	Talebearers	0
Restless	15	Immature	0

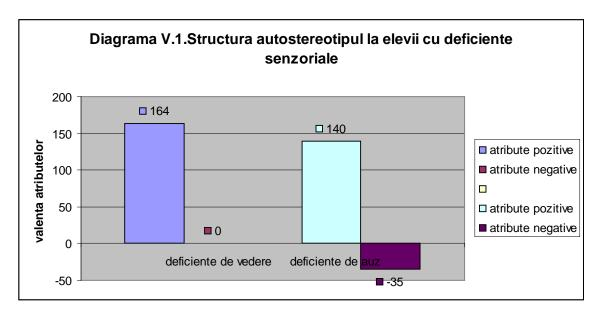
Table V.2. Autostereotype in hearing impaired students.

Hearing impaired students are:	Frequency	Hearing impaired students are:	Frequency
Friendly	47	Unadapted	7
Hard working	35	Polite	6
Smart	35	Strivers	5
Restless	35	Integrated	5
Brave	23	Complaisant	4
Deficient	21	Inattentive	4
Beautiful	19	Unsociable	3
Calm	14	Liars	2
Strong	13	Vindictive	2
Neat	13	Slow	2
Disobedient	12	Sad	2
Patient	12	Attentive	2
Aggressive	12	Confident	1
Dependent	11	Immature	1
Solitary	10	Ill	1
Creative	9	Worthy	0
Underdeveloped	9	Inferior	0
Faithful	7	Incapable	0

In a frequency descendent order of the answers, the **autostereotype** in visually impaired students comprised the following psychomoral traits: the visually impaired students are *ambitious, smart, attentive, calm and brave*. At the end of the list, I also concluded that this type of students are not vindictive, talebearers or immature. The **autostereotype** in hearing impaired students contains the following psychomoral traits: the hearing impaired students are *friendly, hardworking, smart, restless and brave*. At the end of the list, I also concluded that this type of students are not worthy, inferior or incapable.

We observe a few important facts about autostereotype in sensory deficient students, and that is in both cases the students described themselves positively, only at the end of the list we notice several negative traits. Moreover, both types of students described themselves as being *smart* and *brave*. And also, the visually impaired students see themselves as *ambitious*, *attentive* and *calm*, and the hearing impaired students as *friendly*, *hardworking*, but *restless*.

The structure of autostereotypes from the point of view of positive and negative traits is comparatively described for the two groups of participants in the chart V.1.



- the autostereotype in students from the High School for Visually Impaired is entirely composed of positive characteristics (frequency 164).
- the autostereotype in hearing impaired students is composed of positive traits (frequency 140) and negative traits (restless 35).

An interesting fact is that the traits the sensory deficient students selected to describe themselves are to a great extent coincident with the characteristics marked by Robu, V. (2008) and Chelcea, S., Moţescu, M. (1996, 1998).

Among the positive traits described during the research of Chelcea and Moţescu (1996, 1998) on a few groups of students, we observe *courage*, *hardwork*, *smartness*, *friendship*. The study performed by Viorel Robu (2008) on students from Bârlad illustrated a few positive psycho-moral traits as *ambition*, *courage*, and *smartness*.

All the data leads us to the conclusion that the results of our study are in concordance with the results obtained by other Romanian researchers. However, these data can also underline the fact that autostereotypes in sensory deficient students do have to a great extent the same component structure as the autostereotypes in other groups of students without any deficiencies throughout Romania. It is, without any doubt, an aspect of normality in sensory deficient students' autoperception.

In order to describe heterostereotypes, the way in which one group of deficient students see the other group with deficiencies, I calculated the answers frequency for each of the 36 psychomoral traits, 18 positive and 18 negative, and I included them in the Psychomoral Traits Questionnaire. The obtained data were included in a frequency descendent order in Table V.7. and Table V.8.

Table V.7. Heterostereotype in visually impaired students (the way in which visually impaired students perceive hearing impaired students).

Hearing impaired	Frequency	Hearing impaired	Frequency
students are:		students are:	
Underdeveloped	32	Unsociable	9
Restless	30	Calm	9
Aggressive	25	Neat	9
Solitary	21	Worthy	8
Inattentive	21	Confident	7
Disobedient	17	Integrated	6
Sad	16	Vindictive	5
Creative	15	Inferior	4
Unadapted	15	Strong	3
Brave	12	Patient	2
Dependent	12	Ill	1
Beautiful	12	Immature	1
Hardworking	11	Liars	1
Strivers	10	Polite	1
Friendly	10	Complaisant	0
Faithful	10	Smart	0
Deficient	9	Incapable	0

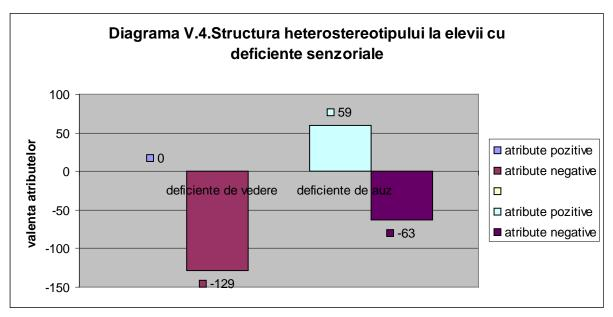
Table V.8. Heterostereotype in hearing impaired students (the way in which hearing impaired students perceive visually impaired students).

Visually impaired students are:	Frequency	Visually impaired students are:	Frequency
Calm	33	Creative	5
Smart	26	Strong	4
Deficient	23	Liars	3
Sad	21	Attentive	3
III	19	Vindictive	2
Neat	16	Cautious	2
Hardworking	15	Integrated	1
Patient	13	Inferior	1
Shy	12	Talebearers	1
Friendly	12	Underdeveloped	0
Dependent	11	Aggressive	0
Brave	11	Worthy	0
Ambitious	9	Unadapted	0

Polite	9	Incapable	0
Restless	8	Disobedient	0
Faithful	8	Immature	0
Unsociable	7	Complaisant	0
Solitary	6	Inattentive	0

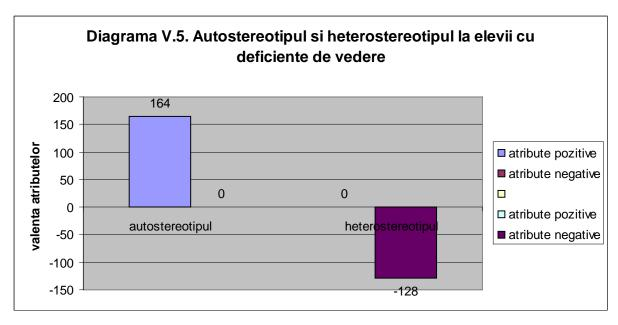
Regarding **heterostereotypes**, we observe that visually impaired students perceive those with hearing deficiencies as being *underdeveloped*, *restless*, *aggressive*, *solitary*, *and inattentive*. While hearing impaired students perceive those with visual deficiencies as being *calm*, *smart*, *deficient*, *sad and ill*.

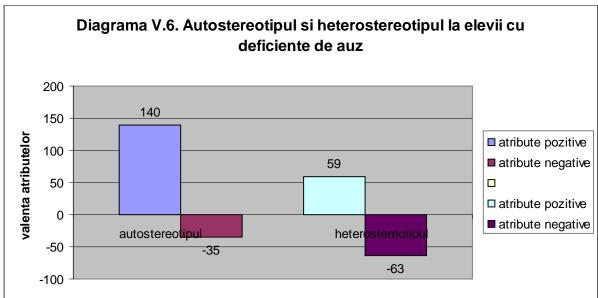
The structure of heterostereotypes from the point of view of positive and negative traits is comparatively described for the two groups of participants in the chart V.4.



- heterostereotype in visually impaired students contains only negative characteristics (chart V.2.).
- heterostereotype in hearing impaired students contains both positive and negative traits (59 vs. 63).

We can observe that generally there is a major difference between autostereotypes and heterostereotypes from the point of view of psychomoral traits valence. Namely, the psychomoral traits of autostereotypes in both categories of students are prevalently positive, while the psychomoral traits of heterostereotypes are predominantly negative (charts V.5. and V.6.).





Explanations:

- the tendency of the subjects to put themselves in a favourable light
- they come from the same institutionalized environment, with limited socializing possibilities, being hold up by those around them who sustain this feeling.
- being part of a group, which could strengthen the positive aspects of social identity.
- to delimit positive facts and results is much more specific to the in-group than for the outgroup (Pettigrew, 1979, apud Hewstone, 1990).
- according to theories which consider stereotype formation from a motivational point of view (the theory of social identity and the theory of social system justification), it is very likely to develop positive stereotypes for the group one is part of and identifies with (*in-group*) and negative stereotypes for other groups (*out-group*), in order for one to maintain a positive and

constructive self-esteem. For a negative incident, some people blame themselves, while others refer to an outside target in order to maintain their self-esteem intact.

In conclusion, my study confirms all three hypotheses specified at the beginning of my research, namely:

- 1) there is a content difference between autostereotypes in students with hearing deficiencies and autostereotypes in those with visual deficiencies.
- 2) there is a content difference between the characteristics the students with hearing deficiencies set out for those with visual deficiencies (heterostereotypes) and the characteristics the students with visual deficiencies set out for those with hearing deficiencies.
- 3) inside each group of children with sensory deficiency, there is qualitative difference between autostereotypes and heterostereotypes, in the sense of a positive content of autostereotypes and a negative content of heterostereotypes.

Students with deficiencies form opinions about their personal traits firstly by interacting with the social environment. Personal traits are the characteristics and qualities which they consider as being true for themselves. The amount of personal traits represent one's self-perception. These personal traits can be realistic or unrealistic, coherent or vague, distorted or fragmented.

As any other people, those with certain deficiencies also analyze themselves, see themselves in a specific way and create a self-image. They have the tendency to positively self-evaluate and reject negative traits, in order to create, develop and maintain a positive self-conception. The fact that there are similar characteristics among deficient people and normal people contributes to estimating the value of this type of students and diminuating discrimination and marginalization, which leads to a low self-esteem (stigmatization is often connected to institutionalization, which enhances stereotypes and leads to deficient people being perceived as incapable or dependent on others).

Study 2. The Self Concept in Students with Sensory Deficiency

Research Methodology

Objectives and Hypotheses of the Research

Starting from the presumption that the existence of a deficiency can generate modification of the self-concept, with an implicit influence on the self-esteem level, this study proposes:

➤ to determine the existence/nonexistence of self-concept differences between sensory deficient students and non-deficient students;

- > to determine the structure of the self-concept in sensory deficient students;
- > to identify the level of self-esteem in sensory deficient students and in nondeficient students:

The specific hypothesis of this study is that there are differences of the self-concept between sensory deficient people and non-deficient people, the self-esteem of sensory deficient students being comparatively lower than the self-esteem of students with no sensory deficiencies.

From this specific hypothesis, I formulated the following null hypotheses:

Null hypothesis no. 1: There is no significant difference between the self-concept total values in TSCS in sensory deficient students and non-deficient students.

Null hypothesis no. 2: There is no significant difference between the total values from the physical self subscale in sensory deficient students and non-deficient students.

Null hypothesis no. 3: There is no significant difference between the total values from the moral self subscale in sensory deficient students and non-deficient students.

Null hypothesis no. 4: There is no significant difference between the total values from the personal self subscale in sensory deficient students and non-deficient students.

Null hypothesis no. 5: There is no significant difference between the total values from the familial self subscale in sensory deficient students and non-deficient students.

Null hypothesis no. 6: There is no significant difference between the total values from the social self subscale in sensory deficient students and non-deficient students.

Null hypothesis no. 7: There is no significant difference between the total values from the self identity subscale in sensory deficient students and non-deficient students.

Null hypothesis no. 8: There is no significant difference between the total values from the self-acceptance subscale in sensory deficient students and non-deficient students.

Null hypothesis no. 9: There is no significant difference between the total values from the behaviour subscale in sensory deficient students and non-deficient students.

Null hypothesis no. 10: There is no significant difference between the total values from the autocriticism subscale in sensory deficient students and non-deficient students.

Participants

For this study, the participants were students from the High School for the Visually Impaired, High School for the Hearing Impaired and also other students from different secondary schools and high schools in Cluj-Napoca.

Deficiency Type	Total Number	Age	Sex
Visual Impairment	41	13-19	23 girls
		(17,60)	18 boys
Hearing Impairment	42	13-19	26 girls
		(17,50)	16 boys
Non-impaired	40	13-19	21 girls
		(15,81)	19 boys

The instrument used

The Tennessee Self Concept Scale (TSCS) has been developed by William Fitts (1965) as an instrument of measuring and evaluation of the self-concept. I chose to use *The Tennessee Self Concept Scale (TSCS)* for two major reasons. First, because this scale is in concordance with well-known definitions regarding the self-concept, which comprises several aspects of the self: physical, moral, personal, familial and social. And TSCS is a complex scale that allows the measuring of all these aspects of the self-concept. Second, TSCS is the most frequently used instrument for the measuring of the self-concept, and even for the clinical research ((Saville, E.E., 2008).

TSCS is composed of 100 descriptive affirmations about the self, which the subject has to evaluate on a 5 point Likert scale (Appendix 2). 90 of the 100 items measure the self-concept and the rest of 10 measure autocriticism. From the 90 items that measure the self-concept, 45 are positive descriptions and 45 are negative descriptions. The items which measure autocriticism are all positive. The 90 items are organized in 5 subscales corresponding to one aspect of the self (physical, moral, familial, personal, social). The total value for the 90 items indicates the general level of self-esteem and is the most important value from the scale. The participants with high values have a positive image about themselves, they consider themselves valuable and trust themselves. The participants with low values doubt themselves, don't trust themselves, feel unwanted and often experience anxiety, depression and unhappiness.

The Physical Self Subscale (items 1-18) measure one's opinion towards his/her body, health, physical appearance, sexuality and competences.

The Moral Self Subscale (items 18 - 36) describes the self from an ethical point of view, examining moral values, the feeling of being "good" or "bad" and the satisfaction regarding one's own religion or the absence of it.

The Personal Self Subscale (items 37 - 54) reflects the sense of personal value, personal adaptation, personality autoevaluation and the relations with others.

The Familial Self Subscale (items 55 - 72) reflects the feelings of adaptation and valuable family member or as a person in relations with close people.

The Social Self Subscale (items 73 - 90) measures the way in which the self is perceived in relation with others, the feeling of adaptation and social value in interaction with others.

Each subscale contains an equal number of items (18). Each aspect of the self is approached from three different perspectives: 1) self identity (items 1 - 6, 19 - 24, 37 - 42, 55 - 60 and 73 - 78) indicates the way in which the subject perceives his/her own identity, how he/she describes himself/herself; 2)self-contentment (items 7 - 12, 25 - 30, 43 - 48, 61 - 66, 79 - 84) – the extent of self-acceptance; 3) perception of self-behaviour (items 13 - 18, 31 - 36, 49 - 54, 67 - 72, 85 - 90).

Therefore, each self can be described from the point of view of self identity, self contentment and behaviour, but we can also calculate a total score for TSCS regarding identity, degree of contentment and behaviour on all the five subscales of the self, so that the total score for all the five aspects of the self is equal with the total score of identity + contentment + behaviour. Major differences between identity – contentment – behaviour can be useful for a clinician or a counsellor.

The 10 items from the autocriticism subscale (items 91-100) measure the defensiveness and are taken from MMPI (Minnesota Multiphasic Personality Inventory). The objective of this subscale is that of measuring the degree in which the participant tries to create a false positive or a false negative image.

The participants who try to create a false positive image tend to deny most of the affirmations, therefore obtaining a low score. The subjects who obtain a high score can be individuals who are not interested anymore in themselves and gave up regaining self-esteem, or they can be individuals who try to create a false negative image.

The scale can be applied to all subjects aged over 12 years, regardless of health level.

Procedure

In the first stage, I selected students from the High School for the Visually Impaired and the High School for the Hearing Impaired, aged between 13 and 19, attending full-time learning classes and who also participated in the previous study. The selection of students from the control group (students without sensory deficiencies) has been made randomly, but were also children aged between 13 and 19 and who attended full-time learning classes.

In the second stage, after they were explained the task, the scope of the data and also the confidentiality of the information by not denominating the scales, the students were asked to verbally agree to participate in the study. The students who agreed to participate in this study were subsequently applied this scale (41 visually impaired, 42 hearing impaired). The application of the TSCS scale took place in the classroom and we formed groups of maximum 12 persons. The application instructions were given in group for the sensory impaired students and individually for the non-deficient students. In the case of the students with ablepsia, the scale was read and filled individually by the examiner.

Data Analysis and Interpretation

Verification of Tennessee Self Concept Scale Accuracy

I verified the accuracy of the Tennessee Self Concept Scale in order to observe the precision degree (credibility, consistence, stability) with which the scale measures the characteristics of the self-concept. Therefore, I chose to use the Cronbach's alpha method, the most used coefficient of reliability, both for the entire TSCS scale and for all the subscales of the self-concept.

The inter-item values of correlation coefficients for the entire scale and for all the component subscales indicate high internal consistency of the instrument.

Verification of Research Null Hypotheses

The independent variable is the presence or absence of hearing/visual deficiency.

The dependent variable is represented by the gross score of the self-concept in TSCS scale and the gross scores from the 9 subscales: physical, moral, personal, familial, social, self identity, self-contentment, behaviour and autocriticism. The data gathered were elaborated with the programme called *Package for the Social Sciences* (SPSS) Version 13.0.

First, I tested the distribution normalcy for the gross score total obtained for the entire scale and for each subscale in all groups of students. For this stage, I used the *Kolmogorov-Smirnov Test*. All results from the K-S Test are statistically insignificant with higher than .05 thresholds. Therefore, the distribution of all variables is not significantly different from a normal one. The t test can be applied for independent samples.

In Table VI.4. we observe that the average for all TSCS subscales, including gross score, is lower in sensory impaired persons than in non-deficient persons. In order to determine what are the statistically significant differences, I applied the t test for independent samples.

Table VI.4. Average and standard deviations in gross TSCS and in each subscale.

SUBSCALE	Visually impaired		Hearin	ng impaired	Non-deficient		
	Average	Standard	Average	Standard	Average	Standard	
		Deviation		Deviation		Deviation	
Total TSCS	309,79	40,61	304,19	20,69	330,49	43,57	
Physical Self	63,93	10,22	61,81	5,91	69,66	8,31	
Moral Self	62,20	10,20	61,27	6,43	63,61	7,10	
Personal Self	61,19	11,04	63,17	7,04	69,14	7,25	
Familial Self	62,42	7,77	62,03	5,11	68,06	5,75	
Social Self	60,54	7,24	57,43	6,03	64,67	5,32	
Self Identity	109,62	16,64	108,7	9,63	121,96	8,98	
Self-							
Contentment	99,61	14,45	97,44	7,27	107,48	9,32	
Behaviour	100,41	12,10	98,04	9,2	106,14	10,88	
Autocriticism	32,48	6,47	33,88	4,55	34,90	6,66	

Table VI.5. Comparison between the results average in visually impaired students and in non-deficient students

	SCALE	I	EVENE TEST	T TEST FOR INDEPENDENT SAMPLES						
F Significant		Significant	T	Difference	Significant	Difference between average values	Standard error of the difference	Reliability in differ		
Total TSCS	Homogeneous dispersion	,971	,327	-2,212	79	,030	-20,6986	9,356	-39,321	-2,075
	Heterogeneous dispersion			-2,210	78,289	,030	-20,698	9,364	-39,341	-2,056
Physical Self	Homogeneous dispersion	,766	,384	-2,762	79	,007	-5,728	2,074	-9,856	-1,601
	Heterogeneous dispersion			-2,769	76,521	,007	-5,728	2,068	-9,848	-1,608
Moral Self	Homogeneous dispersion	3,087	,083	-,715	79	,477	-1,401	1,957	-5,297	2,496
	Heterogeneous dispersion			-,718	71,494	,475	-1,401	1,949	-5,286	2,486
Personal Self	Homogeneous dispersion	7,888	,006	-3,817	79	,000	-7,944	2,081	-12,087	-3,801
	Heterogeneous dispersion			-3,836	69,305	,000	-7,944	2,071	-12,076	-3,813
Familial Self	Homogeneous dispersion	4,207	,044	-3,697	79	,000	-5,634	1,523	-8,667	-2,601
	Heterogeneous dispersion	,		-3,711	73,706	,000	-5,634	1,518	-8,659	-2,608
Social Self	Homogeneous dispersion	3,495	,065	-2,914	79	,005	-4,123	1,415	-6,940	-1,306
	Heterogeneous dispersion			-2,925	73,475	,005	-4,123	1,411	-6,933	-1,313

Self Identity	Homogeneous dispersion	7,438	,008	-4,137	79	,000	-12,339	2,988	-18,275	-6,402
	Heterogeneous dispersion			-4,166	61,788	,000	-12,339	2,962	-18,261	-6,417
Contentment	Homogeneous dispersion	6,451	,013	-2,902	79	,005	-7,865	2,710	-13,260	-2,470
	Heterogeneous dispersion			-2,917	68,598	,005	-7,865	2,696	-13,245	-2,485
Behaviour	Homogeneous dispersion	,244	,623	-2,240	79	,028	-5,735	2,561	-10,830	-,639
	Heterogeneous dispersion			-2,243	78,488	,028	-5,735	2,556	-10,824	-,645
Autocriticism	Homogeneous dispersion	,342	,560	-1,645	78	,104	-2,417	1,469	-5,342	,507
	Heterogeneous dispersion	7-	7	-1,645	77,932	,104	-2,417	1,469	-5,342	,507

Table VI.6. Comparison between the results average in hearing impaired students and in non-deficient students

SCALE LEVENE		EVENE TEST	T TEST FOR INDEPENDENT SAMPLES							
		F	Significant	Т	Difference	Significant	Difference between average values	Standard error of the difference	-	nterval of the rence
Total TSCS	Homogeneous dispersion	1,387	,242	-3,518	80	,001	-26,301	7,476	-41,179	-11,422
	Heterogeneous dispersion			-3,463	55,135	,001	-26,301	7,593	-41,518	-11,083
Physical Self	Homogeneous dispersion	4,504	,037	-4,945	80	,000	-7,851	1,587	-11,009	-4,691
	Heterogeneous dispersion			-4,905	70,176	,000	-7,851	1,601	-11,042	-4,658
Moral Self	Homogeneous	,337	,563	-1,561	80	,122	-2,333	1,495	-5,309	,641
				-1,557	78,299	,123	-2,333	1,498	-5,317	,649

	dispersion									
	Heterogeneous dispersion									
Personal Self	Homogeneous dispersion	,160	,690	-3,778	80	,000	-5,966	1,579	-9,109	-2,823
	Heterogeneous dispersion			-3,775	79,511	,000	-5,966	1,580	-9,111	-2,820
Familial Self	Homogeneous dispersion	,726	,397	-5,016	80	,000	-6,026	1,201	-8,417	-3,635
	Heterogeneous dispersion			-5,002	77,824	,000	-6,026	1,204	-8,425	-3,627
Social Self	Homogeneous dispersion	1,133	,290	-5,749	80	,000	-7,236	1,258	-9,741	-4,731
	Heterogeneous dispersion			-5,767	79,557	,000	-7,236	1,254	-9,734	-4,739
Self Identity	Homogeneous dispersion	,325	,570	-6,441	80	,000	-13,265	2,059	-17,363	-9,166
	Heterogeneous dispersion			-6,452	79,965	,000	-13,265	2,055	-17,356	-9,173
Contentment	Homogeneous dispersion	2,025	,159	-5,449	80	,000	-10,037	1,842	-13,703	-6,371
	Heterogeneous dispersion			-5,417	73,751	,000	-10,037	1,853	-13,729	-6,344
Behaviour	Homogeneous dispersion	1,917	,170	-3,634	80	,000	-8,098	2,228	-12,533	-3,663
	Heterogeneous dispersion			-3,620	76,651	,001	-8,098	2,237	-12,553	-3,643
Autocriticism	Homogeneous dispersion	10,043	,002	-,812	80	,419	-1,019	1,255	-3,517	1,479
	Heterogeneous dispe.			-,804	68,497	,424	-1,019	1,266	-3,546	1,508

Table VI.7. Comparison between the results average in visually impaired students and in hearing impaired students

SCALE		LEVE	LEVENE TEST		T TEST FOR INDEPENDENT SAMPLES								
		F	Significant	t	Difference	Significant	Difference between average values	Standard error of the difference	Reliability interval of the difference				
Total TSCS	Homogeneous dispersion	10,205	,002	,795	81	,429	5,60229	7,05010	-8,42519	19,62978			
	Heterogeneous dispersion			,789	59,144	,433	5,60229	7,10082	-8,60569	19,81028			
Physical Self	Homogeneous dispersion	7,330	,008	1,160	81	,249	2,12230	1,82888	-1,5165	5,76119			
	Heterogeneous dispersion			1,153	63,763	,253	2,12230	1,84003	-1,55385	5,79845			
Moral Self	Homogeneous dispersion	5,222	,025	,500	81	,619	,93357	1,86782	-2,78281	4,64994			
	Heterogeneous dispersion			,497	67,198	,621	,93357	1,87767	-2,81407	4,68120			
Personal Self	Homogeneous dispersion	9,966	,002	-,976	81	,332	-1,97869	2,02823	-6,01422	2,05685			
	Heterogeneous dispersion			-,971	67,687	,335	-1,97869	2,03867	-6,04714	2,08976			
Familial Self	Homogeneous dispersion	8,301	,005	,272	81	,786	,39228	1,44175	-2,47636	3,26091			
	Heterogeneous dispersion		,,,,,,,,,,,,,,,,,,,,,,,,,,,,,,,,,,,,,,,	,271	68,906	,787	,39228	1,44874	-2,49796	3,28251			
Social Self	Homogeneous dispersion	,915	,342	2,130	81	,036	3,11301	1,46135	,20538	6,02064			
	Heterogeneous dispersion	·		2,126	77,730	,037	3,11301	1,46458	,19709	6,02893			
Self Identity	Homogeneous dispersion	5,712	,019	,311	81	,757	,92561	2,97650	-4,99668	6,84790			
				,309	63,786	,758	,92561	2,99464	-5,05725	6,90847			

	Heterogeneous									
	dispersion									
Contentment	Homogeneous dispersion	14,497	,000	,868	81	,388	2,17189	2,50305	-2,80838	7,15217
	dispersion	14,497	,000							
	Heterogeneous			,861	58,725	,393	2,17189	2,52130	-2,87372	7,21750
	dispersion									
Behaviour	Homogeneous dispersion	3,141	,080,	1,000	81	,320	2,36333	2,36224	-2,33679	7,06344
	Heterogeneous dispersion			,997	74,913	,322	2,36333	2,36978	-2,35762	7,08427
Autocriticism	Homogeneous	5 467	,022	-1,136	80	,259	-1,39845	1,23122	-3,84865	1,05174
	dispersion Heterogeneous dispersion	5,467	,022	-1,126	69,704	,264	-1,39845	1,24153	-3,8747	1,07789

We can observe that in the case of the visually impaired (Table VI.5.), and also in the case of the hearing impaired (Table VI.6.), in 8 from 10 scales, there are significant differences between their score and that of the non-deficient students, as follows: *Total TSCS*, t(79)=2,212, p<0,03 for the visually impaired t(80)=3,518, p<0,001 for the hearing impaired; *Physical Self Subscale*, t(79)=2,762, p<0,007 for the visually impaired and t(70,1)=4,905, p<0,000 for the hearing impaired; *Personal Self Subscale*, t(69,3)=3,836, p<0,000 for the visually impaired and t(80)=3,778, p<0,000 for the hearing impaired; *Familial Self Subscale*, t(73,6)=3,711, p<0,000 for the visually impaired and t(80)=5,016, p<0,000 for the hearing impaired; *Social Self Subscale*, t(79)=2, 914, p<0,005 for the visually impaired and t(80)=5,749, p<0,000 for the hearing impaired; *Self Identity Subscale*, t(61,7)=4,166, p<0,000 for the visually impaired and t(80)=5,449, p<0,000 for the hearing impaired; *Self-contentment Subscale*, t(68,5)=2,917, p<0,005 for the visually impaired and t(80)=5,449, p<0,000 for the hearing impaired; *Behaviour Subscale* t(79)=2,240, p<0,028 for the visually impaired and t(80)=3,634, p<0,000 for the hearing impaired.

According to the results obtained from the visually impaired and hearing impaired students, there is only one significant difference of the scores from the *Social Self Subscale*, t(81)=2,130, p<036 (Table VI.7).

In order to describe more accurately the structure of the self-concept in sensory impaired students, I also analyzed the five dimensions of the self, according to the way they perceive themselves (identity subscale), how content they are (self-contentment subscale) and in what degree the way they see themselves and their contentment level transfer in a behaviour correspondent to each dimension of the self (behavior subscale).

Structural analysis (identity-contentment-behaviour) of the self (physical, moral, personal, familial, social) and of the self-concept

In order to compare the three groups from the point of view of the five dimensions of the self (physical, moral, personal, familial, social) and taking into consideration the three levels (identity, contentment, behaviour), I tested the distribution normalcy for each subscale using the Kolmogorov-Smirnov Test. Because all results from the K-S tests are statistically insignificant, with higher than .05 thresholds, therefore the distribution of all variables is not significantly different from a normal one, I applied the t Test for independent samples.

The averages from all the identity-contentment-behaviour subscales are lower in sensory deficient persons than in non-deficient persons. In order to see which of the differences are statistically significant, I applied the t Test for independent samples.

The results of the three levels, identity-contentment-behaviour, within the subscales of the physical, moral, personal, familial and social self, certifies in great part the total results obtained for the five dimensions of the Self:

- there is no significant difference between sensory impaired students and non-deficient students at any level within the Moral Self Subscale: *Identity* t(79)=-1,835, p<.07, for the visually impaired, *Contentment* t(73,4)= -,115, p<.908, for the visually impaired and t(80)= ,629, p<0,571 for the hearing impaired, *Behaviour* t(79)= -,218, p<.828, for the visually impaired and t(65,1)=-1,287, p<.203 for the hearing impaired.
- there are significant differences between the sensory impaired students and non-deficient students in the *Physical Self Subscale-identity, Physical Self Subscale-contentment, Physical Self Subscale-behaviour, Personal Self Subscale-identity, Personal Self Subscale-identity, Social Self Subscale-identity, Social Self Subscale-contentment, Social Self Subscale-behaviour.*

The only notable difference between the analysis of the levels identity-contentment-behaviour of the Self and the total results of the five dimensions of the self can be seen in the Familial Self Subscale, with the following results:

- the average from the visually impaired students is significantly lower at the *identity* level (t(68,8)=-4,629, p<.000), while for the *contentment* level (t(79)=-590, p<.557) and the *behaviour* level (t(79)=-1,762, p<.082), the differences are not significant.
- the average from the hearing impaired students is significantly lower at the identity level (t(80)= -4,500, p<.000), while for the *contentment* level (t(80)=-4,177, p<.000) and the *behaviour* level (t(68,9)= -1,320, p<.191), the differences are not significant.

As for the differences between the two categories of sensory deficient students, those with hearing deficiencies obtained a significantly lower score in *Familial Self Subscale-contentment* (t(81)=3,234, p<.002), *Social Self Subscale-identity* (t(81)=2,308, p<.024), *Social Self Subscale-behaviour* (t(81)=2,873, p<.005).

Subsequently, I made some additional statistical elaborations, taking into consideration age and gender. Considering the very low thresholds we obtained, we anticipate that the differences between sensory impaired students and non-deficient students will maintain regardless of age or gender.

The results analysis in TSCS scale according to age

In order to observe the way in which age influences the self-concept, I divided the participant groups in two subgroups: secondary school students (in our case, students aged between 13 and 15 years) and high school students (aged between 16 and 19 years).

In order to see if there are any differences within the structure of the self-concept according to age and taking into consideration the great difference in participants' number of each group, and also the small number of participants aged between 13 and 15, I used the Kruskal-Wallis H Test, which is the nonparametric equivalent of the one-way ANOVA test. Also, because of the small number of hearing impaired and visually impaired students aged between 13 and 15, I chose to form one single group.

I found that both for the total score in TSCS and for the majority of the scales, except the *Moral Self*, the results differ significantly according to age. In order to see in what groups of age those significant differencess exist, I applied the Mann-Whitney U Test, comparing the groups in pairs. Because of the multiple comparisons, the significance threshold was corrected through the Bonferroni method, so that all results were referred to α =0,008.

The results show that the scores are not significantly different between the two groups of age, wether we consider the sensory deficient students or the non-deficient students.

Instead, for the inter-group comparison, I noticed the following significant differences: For the group of age 13-15, the sensory impaired students have obtained significantly lower results than those of the non-deficient students, within the following scales: *Self-Concept* U=85, z=-3,41, p=0,001, *Familial Self Subscale* U=116, z=-2,634, p=0,008, *Identity* U=59, z=-4,066, p=0,000.

For the group of age 16-19, the sensory impaired students have obtained significantly lower results than those of the non-deficient students, within the following scales: *Self-Concept* U=268,5, z=-3,573, p=0,000, *Physical Self Subscale* U=326,5, z=-2,932, p=0,003, *Personal Self Subscale* U=269, z=-3,570, p=0,000, *Familial Self Subscale* U=202,5, z=-4,312, p=0,000, *Social Self Subscale* U=282,5, z=-3,420, p=0,001, *Identity* U=260, z=-3,669, p=0,000, *Self-contentment* U=282, z=-3,423, p=0,001, *Behaviour* U=260,5, z=-3,664, p=0,000.

The results analysis in TSCS scale according to gender

In order to observe the way in which gender influences the structure of the self-concept and because of the small number of participants and the gender differences, I compared again the groups using the Kruskal-Wallis H Test, which is the nonparametric equivalent of the one-way ANOVA test.

I found that both for the total score of the self-concept and for the majority of the subscales, except the *Moral Self* and *Autocriticism*, the results differ significantly according to gender. In order to see in what groups of gender those significant differencess exist, I applied the Mann-Whitney U Test, comparing the groups in pairs. Because of the multiple

comparisons, the significance threshold was corrected through the Bonferroni method, so that all results were referred to α =0,008.

Regarding *sensory impaired students*, I obtained no significant difference between the two genders.

In the case of *non-deficient students*, I obtained one single significant difference between the two genders, respectively a lower score for girls in *Physical Self Subscale*: U=76, z=-3,352, p=0,001. In the other scales, including the total score of the self-concept, although there is the tendency of a lower score in girls than in boys, there was no significant difference: $Self-Concept\ U=114,5,\ z=-2,304,\ p=0,021,\ Personal\ Self\ Subscale\ U=126,5,\ z=-1,980,\ p=0,048,\ Familial\ Self\ Subscale\ U=138,5\ z=-1,657,\ p=,098,\ Social\ Self\ Subscale\ U=177,\ z=-0,611,\ p=0,541,\ Identity\ U=111,\ z=-2,400,\ p=0,016,\ Contentment\ U=147,5,\ z=-1,410,\ p=0,159,\ Behaviour\ U=110,\ z=-2,426,\ p=0,015.$

Instead, the *sensory impaired boys* as compared to non-deficient boys have obtained significantly lower scores within the majority of the subscales at the lowest possible threshold 0,000 (except in *Moral Self Subscale* and *Autocriticism*): *Self-Concept* U=81, z=-4,268, p=0,000, *Physical Self Subscale* U=73, z=-4,432, p=0,000, *Personal Self Subscale* U=113, z=-3,634, p=0,000, *Familial Self Subscale* U=114,5, z=-3,602, p=0,000, *Social Self Subscale* U=107,5, z=-3,744, p=0,000, *Identity* U=78, z=-4,330, p=0,000, *Contentment* U=119,5, z=-3,501, p=0,000, *Behaviour* U=104,5, z=-3,799, p=0,000.

The *sensory impaired girls* as compared to non-deficient girls have obtained significantly lower scores in only two subscales: *Familial Self Subscale* (U=327, z=-2,672, p=,008) and *Identity* (U=289, z=-3,134, p=,002), the other differences not reaching the significance threshold limit (*Self-Concept* U=364,5, z=-2,212, p=0,027, *Physical Self Subscale* U=456, z=-1,098, p=0,272, *Personal Self Subscale* U=351, z=-2,379, p=0,017, *Social Self Subscale* U=345,5, z=-2,447, p=0,014, *Contentment* U=355,5, z=-2,323, p=0,020, *Behaviour* U=500, z=-0,561, p=0,575).

For a much detailed analysis of the results obtained by girls, I made a differential analysis according to categories of sensory deficiencies. Therefore, I compared the results of the visually impaired girls and those of the hearing impaired girls with the results of the non-deficient girls, using the Mann-Whitney U test, and the significance threshold was corrected through the Bonferroni method, so that all results were referred to $\alpha = 0.003$.

The scores of the visually impaired girls are not significantly different from those of the non-deficient girls (*Self-Concept* U=240, z=-0,496, p=0,620, *Physical Self Subscale* U=256,5, z=-0,133, p=0,895, *Personal Self Subscale* U=191, z=-1,579, p=0,114, *Familial Self*

Subscale U=182,5, z=-1,766, p=0,077, Social Self Subscale U=223,5, z=-0,862, p=0,389, Identity U=197,5, z=-1,436, p=0,151, Contentment U=243,5, z=-0,419, p=0,675, Behaviour U=261,5, z=-0,022, p=0,98).

Instead, the scores of the hearing impaired girls are significantly different in four scales from the non-impaired girls: *Self-Concept* U=124,5, z=-3,306, p=0,001, *Social Self Subscale* U=122, z=-3,362, p=0,001, *Identity* U=91,5, z=-3,993, p=0,000, *Contentment* U=112, z=-3,568, p=0,000.

Results interpretation

According to the results presented in *Data Analysis*, we can accept the following null hypotheses: *Null hypothesis no.3* (There is no significant difference between the total values from the Moral Self Subscale in sensory deficient students and non-deficient students) and *Null hypothesis no. 10* (There is no significant difference between the total values from the Autocriticism subscale in sensory deficient students and non-deficient students in TSCS scale) and we reject all the other null hypotheses, accepting only the following specific hypotheses:

Specific hypothesis no. 1: There is a significant difference between the total scores of the self-concept in sensory impaired students and non-deficient students, in TSCS scale.

Specific hypothesis no. 2: There is a significant difference between the scores of the Physical Self Subscale in sensory impaired students and non-deficient students.

Specific hypothesis no. 3: There is a significant difference between the scores of the Personl Self Subscale in sensory impaired students and non-deficient students.

Specific hypothesis no. 4: There is a significant difference between the scores of the Familial Self Subscale in sensory impaired students and non-deficient students.

Specific hypothesis no. 5: There is a significant difference between the scores of the Social Self Subscale in sensory impaired students and non-deficient students.

Specific hypothesis no. 6: There is a significant difference between the scores of the Self Identity Subscale in sensory impaired students and non-deficient students.

Specific hypothesis no. 7: There is a significant difference between the scores of the Self-acceptance Subscale in sensory impaired students and non-deficient students.

Specific hypothesis no. 8: There is a significant difference between the scores of the Behaviour Subscale in sensory impaired students and non-deficient students.

Comparatively with non-deficient students, the sensory impaired students (hearing or visually impaired) have a lower self-concept regarding their own body and physical aspect, their personal value as family members or members in a society. This difference of the self-concept reflects not only in the way in which sensory impaired students perceive and describe

themselves, but also in their day-to-day behaviour and in the degree of contentment towards themselves. All these data, together with the fact that the total score of the Self-Concept in Tennessee Scale is significantly lower in these students, allow me to conclude that the sensory impaired students have a significantly lower self-esteem.

This interpretation is also corroborated with the analysis on groups of age. According to the results presented above, we can observe that these significant differences of the self-concept also apply to all levels, regardless of age. Even if within the groups there was no significant difference between the students from secondary school and those from high school, the differences between sensory impaired students and non-deficient students are maintained both in secondary school and in high school, therefore sustaining my specific hypotheses. In other words, regardless of age, the sensory impaired students have a low self-esteem.

All the results correspond to my expectations based on specialized studies, respectively the results obtained in study 1, the only exception being the results from the Familial Self Subscale, where I did not expect to get a significant difference between sensory deficient students and non-deficient students. Individually analysing the scores obtained on the identity-contentment-behaviour levels, we can observe that the scores are significantly lower at the identity level, less lower at the contentment level, and not significant different at the behaviour level, in the sensory impaired students compared to non-deficient students. In other words, sensory impaired students (visually impaired or hearing impaired) have a problem in the way they perceive themselves as members of the family, but the problem does not reflect in their behaviour.

There can be a few explanations: The sensory impaired students who participated in this study have a problem with the self-concept as family members at the self identity level, either because of the fact that most of them are institutionalized, they live in a boarding school away from their families, or in a foster care center, or they are part of a family with parents or siblings who have similar sensory deficiency problems. In what degree the institutionalization or appertaining to a family with similar sensory deficiency problems affects self-esteem and the self-concept could be the subject of further studies.

Although most of the scores of the hearing impaired students are close to those of the visually impaired, we notice that the hearing impaired students have a significantly lower score in the Social Self Subscale (identity and behaviour). This fact indicates that the hearing impaired students have significant problems not only in the way they perceive and describe themselves as society members or social groups members, but can also have relating and

social integration problems. The situation derives from the hearing deficiency itself, which affects the main communication channel, namely verbal communication.

I obtained interesting results also from the gender analysis of the scores. The results analysis within the groups underlined no significant difference between the sensory impaired girls and boys. But in the case of non-deficient students, I noticed a significant lower self-esteem of girls regarding the physical appearance. The fact that girls have a lower self-esteem than boys regarding physical appearance can be explained on the one hand as an effect of adolescence, and on the other hand as a cultural effect, where a girl's image is more centered on the physical image.

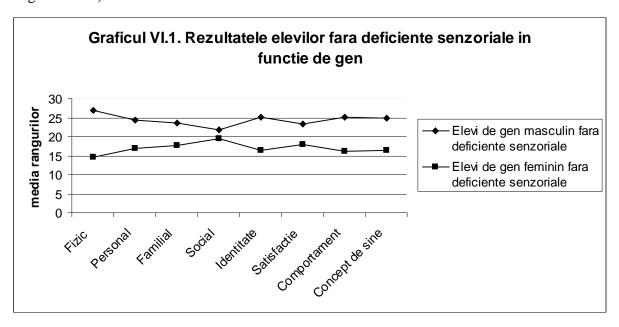
Surely, we can ask ourselves why this difference of the physical self is not maintained also in sensory impaired students. The answer is that their self-concept, their self image of their own body and physical appearance are already affected by the existence of a sensory deficiency, which they accepted in a certain degree.

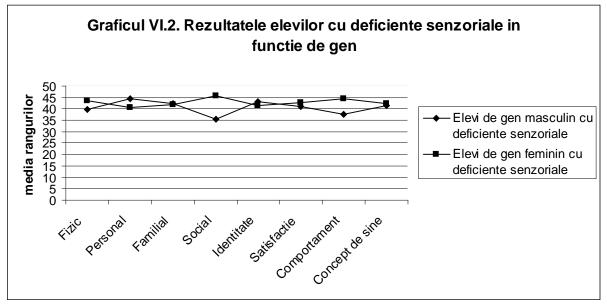
Another interesting result regarding gender differences is that, although sensory impaired boys obtained significantly lower results for most of the self-concept levels (except moral self and autocriticism) compared to the non-deficient boys, the sensory impaired girls have a problem in developing their self-concept only at the identity level, namely in the way they perceive and describe themselves, and at the familial self level. In order to correctly interpret these differences, I analyzed the medians, respectively the rates obtained by boys in comparison to girls, and I also made a differential analysis according to gender and sensory deficiency type.

At the end of this analysis, I identified several important aspects:

- (1) Although in sensory impaired girls I obtained only two significant differences (identity and familial self level), the tendency to a lower score in comparison with non-deficient girls is maintained at all self-concept levels.
- (2) The scores of the visually impaired girls are not significantly different from the scores of the non-deficient girls.
- (3) The scores of the hearing impaired girls are significantly lower than the scores of the non-deficient girls, in four scales: Self-concept, Social Self Scale, Identity and Self-contentment.
- (4) The level analysis of the self dimensions underlined the fact that the hearing impaired girls have problems in developing self-concept in Personal Self-contentment level, Familial Self-identity level, Social self-identity level. Therefore, it seems that girls have problems in developing self-concept at the familial self identity and social self, problems which, together with the existence of a deficiency, can lower self-contentment.

- (5) On the other hand, both visually impaired boys and hearing impaired boys had significantly lower scores at all self levels than non-deficient boys.
- (6) Although the analysis within the groups presented no significant difference between boys and girls, the analysis of the medians and rates showed another situation: in non-deficient students, boys have higher scores than girls; in sensory impaired students, regardless of deficiency type, there was no constant tendency of scores (table VI.17., diagram VI.1., diagram VI.2.).





All these observations lead to the idea that, beside statistically significant differences obtained in this study, the self-concept, respectively the self-esteem is not a psychological characteristic which once formed stays unchanged, but it is rather sensitive to various factors, like gender, deficiency type, family, or any other changes in time and space that are part of an

individual's life. The formation and development of self image and of self-esteem represent an extremely contextualized phenomenon. That is why any analysis should take into consideration individual, familial, social and contextual particularities.

Conclusions

The first study comparatively analyzed the way in which members of a group, in our case the visually impaired and the hearing impaired students, perceive themselves (autostereotype) and others around them (heterostereotype).

After analysing all the data, I discovered that generally there is a major difference between autostereotypes and heterostereotypes from the point of view of psychomoral traits, in the sense that the psychomoral traits which are constituents of autostereotypes are predominantly positive in both groups, while the psychomoral traits which are constituents of heterostereotypes are predominantly negative. Thus, the autostereotype in the High School for the Visually Impaired is entirely composed of positive characteristics, and the heterostereotype in hearing impaired students contains only negative characteristics. The visually impaired students perceive themselves as being ambitious, smart, attentive, calm and brave, while the hearing impaired students see themselves as underdeveloped, restless, aggressive, solitary, and inattentive. Similarly, but to a smaller extent, this discrepancy between the positive aspect of the autostereotype and the negative aspect of the heterostereotype can be found also in the High School for Hearing Impaired Children: the hearing impaired students perceive themselves as being friendly, hardworking, smart, restless and brave, while the visually impaired students see themselves as calm, smart, deficient, sad and ill. In this case, if we analyze the absolute frequencies, we can observe a score of 140 vs. 33 in favor of positive traits from the autostereotype, and a score of 63 vs. 59 in favor of negative traits from the heterostereotype.

Another interesting aspect is the fact that the participants have generated and chose a smaller number of traits, predominantly physical, and a much higher number of predominantly intellectual and psychomoral traits.

The comparisons between the two analyzed groups have as a result a positive difference between the group one is part of (visually impaired/hearing impaired) and other group (hearing impaired/visually impaired), confirming the three hypotheses from the beginning of this research.

As for the results obtained from the second study, we can observe that the sensory impaired students (hearing or visually impaired) have a lower self-concept regarding their own body and physical aspect, their personal value as family members or members in a society. This difference of the self-concept reflects not only in the way in which sensory impaired students perceive and describe themselves, but also in their day-to-day behaviour and in the degree of contentment towards themselves. All these data, together with the fact

that the total score of the Self-Concept in Tennessee Scale is significantly lower in these students, allow me to conclude that the sensory impaired students have a significantly lower self-esteem.

These data are confirmed also by the results obtained from the analysis according to gender. I ascertained that both for the global score in TSCS, and also for the majority of the scales, except the *Moral Self*, the results are significantly different according to age.

For the group of age 13-15, the sensory impaired students have obtained significantly lower results than those of the non-deficient students, within the following scales: *Self-Concept, Familial Self Subscale, Identity*.

For the group of age 16-19, the sensory impaired students have obtained significantly lower results than those of the non-deficient students, within the following scales: *Self-Concept, Physical Self Subscale, Personal Self Subscale, Familial Self Subscale, Social Self Subscale, Identity, Self-contentment, and Behaviour.*

I gathered interesting results also from the analysis of the scores according to gender.

Regarding *sensory impaired students*, I obtained no significant difference between the two genders.

In the case of *non-deficient students*, I obtained one single significant difference between the two genders, respectively a lower score for girls in *Physical Self Subscale*.

Instead, the *sensory impaired boys* as compared to non-deficient boys have obtained significantly lower scores within the majority of the subscales at the lowest possible threshold 0,000 (except in *Moral Self Subscale* and *Autocriticism*): *Self-Concept, Physical Self Subscale, Personal Self Subscale, Familial Self Subscale, Social Self Subscale, Identity, Self-contentment, Behaviour.*

The *sensory impaired girls* as compared to non-deficient girls have obtained significantly lower scores in only two subscales: *Familial Self Subscale* and *Identity*.

In order to correctly interpret these differences, I analyzed the medians, respectively the rates obtained by boys in comparison to girls, and I also made a differential analysis according to gender and sensory deficiency type. I determined that:

- in sensory impaired girls I obtained only two significant differences (identity and familial self level), but the tendency to a lower score in comparison with non-deficient girls is maintained at all self-concept levels.
- the scores of the visually impaired girls are not significantly different from the scores of the non-deficient girls.

- the scores of the hearing impaired girls are significantly lower than the scores of the non-deficient girls in four scales: Self-Concept, Social Self Scale, Identity and Self-contentment.
- on the other hand, both visually impaired boys and hearing impaired boys had significantly lower scores at all self levels than non-deficient boys.
- although the analysis within the groups presented no significant difference between boys and girls, the analysis of the medians and rates showed another situation: in non-deficient students, boys have higher scores than girls; in sensory impaired students, regardless of deficiency type, there was no constant tendency of scores.

All these observations lead to the idea that, beside statistically significant differences obtained in this study, the self-concept, respectively the self-esteem is not a psychological characteristic which once formed stays unchanged, but it is rather sensitive to various factors, like gender, deficiency type, family, or any other changes in time and space that are part of an individual's life.

I consider that my research has a theoretical and applicative value for professionals who work with these categories of students and not only, because it offers information about the way in which sensory impaired students perceive themselves and are perceived by others and about the way in which the self-concept and the level of self-esteem are structured in these categories. The knowledge of these intrapersonal and interpersonal attributes can help professionals from this domain in elaborating activities which can encourage the formation and development of a high self esteem and in promoting valorizing attitudes that can influence in the end the behaviour of this type of people. Also, it is important for the professionals in this domain to build a personal system of beliefs and positive attitudes which should influence any interaction with this category of students.

The behaviour of sensory impaired people does not influence only others attitudes towards themselves, but also their concept of self and self-esteem. These labels determine the students to develop an image of themselves, namely their self-concept. Many of the wrong stereotypic conceptions have a negative effect towards self-esteem.

It is well-known that self-esteem is also the result of education, which evolves throughout life and in which significant people from one's environment have a great role.

Therefore, the information and results of this study are also useful for the parents of these students and most of all for decision makers with great influence in elaborating services, programmes and social welfare in order to create a system of values and an adequate attitude of the society that would avoid isolation and marginalization of these children.

Limits

- The participants are students from the High School for Hearing Impaired Children and also from the High School for the Visually Impaired in Cluj-Napoca. Consequently, the results can not be generalized to the whole population of sensory impaired students.
- During the investigation of autostereotypes and heterostereotypes in sensory impaired children, I used one single instrument. My choice can be explained by the fact that the evaluation methods of stereotypes meet great difficulties generated by "already made" stereotypes, they include analysing a higher number of subjects in order to determine characteristics and the impossibility to estimate the degree in which participants choose one trait as being specific to a certain group even if they do not consider it relevant.
- -Both research studies are deductive, synthesizing and analyzing autostereotypes and heterostereotypes in sensory impaired students, respectively the structure of their self-concept.
- This study does not observe a causal relation between the self-concept and stereotypes, but it rather opens new directions of research regarding the relation of the two.

Perspectives

- The multiplication of the number of subjects, in order to enhance the results reliability.
- The identification of autostereotypes and heterostereotypes both in deficient children and also in non-deficient children.
- The identification of the sources which influence the development, maintaining and modification of the stereotypes in sensory impaired people.
- The identification of the way in which positive and negative stereotypes can influence the assimilation of other stereotypes and the way in which they can maintain and change these stereotypes.
- The investigation of a possible impact of stereotypes on the self-concept.
- The investigation of the difference between autostereotypes and heterostereotypes according to the level of self-esteem.
- The analysis of the way in which institutionalization or being part of a certain type of family (with or without one or more sensory impaired members) can influence self-esteem and the self-concept.
- The investigation of the particularities of the self-concept structure in adults, in order to identify long term effects that personal experience can have on the self-concept, and also the way in which this perception reflects on children.

Bibliography

- 1. Abric, J.C. (2001). Metodologia culegerii datelor reprezentărilor sociale. In M. Curelaru *Reprezentările sociale, teorie și metode*. Iași: Erota.
- 2. Abric, J.C. (2007). Analiza structurală a reprezentărilor sociale. In S. Moscovici, F. Buschini [coord.], *Metodologia științelor socioumane*. Iași:Polirom.
- 3. Adler, A. (1958). What life should mean to you. New York: Capricorn.
- 4. Adorno, T.W. (1950). The authoritarian personality. New York: Harper and Row
- 5. Allport, G.W. (1937). Personality: a psychological interpretation. Oxford, England.
- 6. Allport, G. W. (1991). Structura și dezvoltarea personalității. București: E.D.P.
- 7. Allport, G.W. (1954). The nature of prejudice. Addison-Wesley, Reading, MA.
- 8. Anca, M. (1998). Strategii actuale de optimizare a inserției sociale a persoanelor cu deficit auditiv. *Societate și handicap*, an I (VIII), 1, 1998, 60-69.
- 9. Anca, M. (2000). *Intervenții psihopedagogice în antrenarea funcției auditiv-verbale*. Cluj-Napoca: Presa Universitară Clujeană.
- 10. Anca, M. (2003). Prevenirea și terapia dificultăților de comunicare verbală la deficienții de auz. Cluj-Napoca: UBB.
- 11. Anderson, C.A. (1982). Inoculation and counterexplanation: Debiasing techniques in the perseverance of social theories. *Social Cognition*, 1, 126-139.
- 12. Anderson, C.A. (1983). Abstract and concrete data in the perseverance of social theories: When weak data lead to unshakable beliefs. *Journal of Experimental Social Psychology*, 19, 93-108.
- 13. Argyris, C. (1965). *The applicability of organizational sociology*. New York: Cambridge University Press
- 14. Arkoff, A. (1968). Adjustment and Menthal Health. New York:McGraw-Hill, 6.
- 15. Ashmore, R.D., Del Boca F.K. (1981). Conceptual approches to stereotypes and stereotyping. In D. Hamilton, *Cognitive processes in stereotyping and intergroup behaviour*, Hillsdale, NJ: Erlbaum.
- 16. Askevis-Leherpeux, F. (1998). Ce este în neregulă cu stereotipurile ? O trecere critică în revistă. *Psihologia Socială Buletinul laboratorului "Psihologia câmpului social"* Univ. "Al.I. Cuza", 1, 61-78, Iași: Polirom.
- 17. Avigdor, R. (1953). Étude expérimentale de la genèse des stéréotypes. *Cahiers internationaux de sociologie*, 14, 154-168.
- 18. Bandura, A., Ross, D. (1992). Social learning theory and developmental psychology. *Psychological Review*, 28, 776-786.

- 19. Barsalou, L. W. (1987). The instability of graded structure:implications for the nature of concepts. In Neisser, U. *Concepts and conceptual development: ecological and intellectual factors in categorization* (pp. 101–140). Cambridge University Press.
- 20. Barsalou, L. W. 1989 Intraconcept similarity and its implications for interconcept similarity. In *Similarity and analogical reasoning* (ed. S. Vosniadou & A. Ortony), pp. 76–121.Cambridge University Press.
- 21. Băban, A. coord. (2001), Consiliere educațională. Cluj-Napoca: Imprimeria Ardealul.
- 22. Bellezza, F.S., Bower, G.H. (1981). Person stereotypes and memory for people. *Journal of Personality and Social Psychology*, 41, 856-865.
- 23. Bennett, M., Lyons, E., Sani, F., Barrett, M. (1998). Childrens subjective identification with the group and in-group favoritism. *Developmental Psychology*, 34, 902-909.
- 24. Bentler, P. M. (1972). Review of Tennessee self concept scale. In *The seventh mental measurements yearbook*, 4, 366-367, Highland Park, New Jersey: The Gryphon Press.
- 25. Berndsen, M., Spears, R., McCarty, C., van der Pligt, J. (1998). Dinamics of Differentiation Similarity as the Precursor and Product of Stereotype Formation. *Journal* of Personality and Social Psychology, 74, 1451-1463.
- 26. Biernat, M., Manis, M., Nelson, T.E., (1991). Stereotypes and standards of judgement. *Journal of Personality and Social Psychology*, 60, 485-499.
- 27. Blair, I.V., Banaji, M.R. (1996). Automatic and controlled processes in stereotype priming. *Journal of Personality and Social Psychology*, 70, 1142-1163.
- 28. Bodenhausen, G.V. (1988). Stereotypic biases in social decision making and Memory Testing process models of stereotype use. *Journal of Personality Social Psychology*, 55, 726-737.
- 29. Bodenhausen, G.V., Lichtenstein, M. (1987). Social stereotypes and information. *Journal of Personality Social Psychology*, 52, 871-880.
- 30. Bodenhausen, G.V. (1990). Stereotypes as judgemental heuristics: Evidence of circadian variations in discrimination. *Psychological Science*, 1, 319-322.
- 31. Boici, G. (coord.) (1998). Evaluarea copiilor cu cerințe educative speciale în perspectiva integrării. Reșița: Timpul.
- 32. Bolognini, M., Preteur, Y. (1998). *Estime de soi. Perspectives développementales*. Delachaux et Niestlé.
- 33. Boncu, St. (1999). Psihologie și societate. Iași: Erota.
- 34. Bourhis, R., Leyens, J.Ph. (1997). *Stereotipuri, discriminare și relații intergrupuri*. Iași: Polirom.

- 35. Bower, T.G.R. (1966). The Visual World of Infants. Scientific American, 215, 80-92.
- 36. Branden, N. (1994). Cei șase stâlpi ai respectului de sine. București: Coloseum.
- 37. Brauer, M., Judd, Ch.M., Jacquelin, V. (2001). The communication of social stereotypes: The effects of group discussion and information distribution on stereotypic apraisals. *Journal of Personality and Social Psychology*, 81, (3), 463-475.
- 38. Brewer, M.B., Dull, V., Lui, L. (1981). Perceptions of the elderly: Stereptypes as prototypes. *Journal of Personality and Social Psychology*, 41, 656-670.
- 39. Brewer, M.B., Lui, L. (1984). Categorization of the erderly by the erderly: Effects of perceivers category membership. *Personality and Social Psychology Bulletin*, 10, 585-595.
- 40. Brigham, J.C. (1971). Ethnic stereotypes. *Psychological Bulletin*, 76, 15-38.
- 41. Brown, P.R., Pinel, E. (2003). Stigma on My Mind: Individual Differences in the Experience of Stereotype Threat. *Journal of Experimental Social Psychology*, 39, 626–633.
- 42. Buică, C.B. (2004). Bazele defectologiei. Ed. Aramis.
- 43. Butler, A.C, Hokanson J.E, Flynn H.A. (1994). A comparison of self-esteem lability and low trait self-esteem as vulnerability factors for depression. *Journal of Personality and Social Psychology*, 66(1), 166-177.
- 44. Campbell, J.D. (1990). Self-esteem and clarity of the self-concept. *Journal of Personality and Social Psychology*, 59(3), 538-549.
- 45. Canfield, J., Wells, H.C. (1994). 100 ways to enhance self-concept in the classroom: A handbook for teachers, counselors, and group leaders. Boston: Allyn and Bacon.
- 46. Cernat, V.(2004). Stereotipuri și atitudini etnice. Cluj-Napoca: U.B.B.
- 47. Cernat, V. (2005). *Psihologia stereotipurilor*. Iași: Polirom.
- 48. Chelcea, S. (1998). Memorie socială și identitate socială. București: INI.
- 49. Chelcea, S., Moţescu, M. (1996). Stereotipurile etnice ale studenţilor aplicarea Inventarului de Atribute Etnice pentru studiul identităţii naţionale. *Revista de Psihologie*, 1-2, Bucureşti: Academiei.
- 50. Chiu, C., Hong, Y., Dweck, C. S. (1997). Lay dispositionism and implicit theories of personality. *Journal of Personality and Social Psychology*, 73, 19-30.
- 51. Chiru, C., (2000). Atribuirea de calități și defecte psihomorale. In *Stereotipuri,* reprezentări și identitate socială (Omagiu), (pp.181-228), Pitești: Ed.Universității din Pitești.

- 52. Clémence, A. (2007). Analiza structurală a reprezentărilor sociale. In S. Moscovici, F. Buschini [coord.], *Metodologia reprezentărilor sociale*, Iași: Polirom.
- 53. Codol, J.P. (1975). On the so-called superior conformity of the self bahaviour: Twenty experimental investigations. *European Journal of Social Psychology*, 5, 457-450.
- 54. Constantinescu, C. [coord.] (2000). *Stereotipuri, reprezentări și identitate socială*. Pitești: Editura Universității din Pitești.
- 55. Convington, M. V. (1992). *Making grade: A self-worth perspective on motivation and school reform*. Cambridge: Cambridge University Press.
- 56. Cook-Clampert, D. (1981). The development of self-concept in blind children. *Journal of Visual Impairment and Blindness*, 75, 238-288.
- 57. Cooley, Ch. H. (1902), *Human Nature and the Social Order*. New York: Scribner's, 183-184.
- 58. Coopersmith, S. (1981). *The antecedents of self-esteem*. Palo Alto: Consulting Psychologists Press.
- 59. Corneille, O., Leyens, J.Ph. (1997). Categorii, categorizare socială și esențialism psihologic. In Bourhis, R.,Leyens, J-Ph. (coord.), *Stereotipuri, discriminare și relații intergrupuri* (pp.32-52), Iași: Polirom.
- 60. Cosmovici, A., Iacob, L. M. (coord.), (1998). Psihologie școlară. Iași: Polirom.
- 61. Cratty, B.J., Sams, Th.A., (1968). *Body image of blind children*. American Foundation for the blind.
- 62. Cucoş, C. (coord.) (1998). Psihopedagogie pentru examene de definitivat şi grade didactice. Iaşi: Polirom.
- 63. Culic, I. (2004). Metode avansate în cercetarea socială. Iași: Polirom.
- 64. Curelaru, M. (1999). Reprezentările sociale: metode asociative de culegere a datelor. *Psihologia socială. Buletinul Laboratorului "Psihologia câmpului social*", 3, 105-120.
- 65. Curelaru, M. (2001). Reprezentări sociale, opinii și atitudini. *Psihologia socială*. *Buletinul Laboratorului " Psihologia câmpului social*", 8, 106-118.
- 66. Curelaru, M. (2006). Reprezentări sociale. Iași: Polirom.
- 67. Cziker, R. (2001). Educația și stimularea vizuală la copilul cu deficiență de vedere. Clij-Napoca: Presa Universitară Clujeană.
- 68. Damaschin, D. (1978). *Defectologie, teoria și practica compensației la deficienții de vedere*. București: Ed. Științifică.
- 69. Darley, J.M., Gross, P.H. (1983). A hyphotesis- confirming bias in labeling effects. *Journal of Personality and Social Psychology*, 44, 20-33.

- 70. Devine, P.G. (1989). Stereotypes and prejudice: Their automatic and controlled components. *Journal of Personality and Social Psychology*, 56, 5-18.
- 71. Devine, P.G. (2001). Implicit prejudice and stereotyping: How automatic are they? Introduction to the special section. *Journal of Personality and Social Psychology*, 81, (5), 757-759.
- 72. Diehl, M., Jonas, K. (1991). Measures of national stereotypes and predictors of the latencies of inductive versus deductive stereotypic judgements. *European Journal of Social Psychology*, 21, 317-330.
- 73. Dobson, J.C. (1978). *Preparing for Adolescence*. Vision House Publishers.
- 74. Doise, W., Deschamps, J-C., Mugny, G. (1996). *Psihologie socială experimentală*. Iași: Polirom.
- 75. Doise, W., Palmonari, A. (1996). Caracteristici ale reprezentărilor sociale. In A. Neculau [coord.], *Psihologie socială*, (pp. 23-33), Iași: Polirom.
- 76. Dragomir, V. (2002). Fenomenul marginalizării și situația persoanelor cu handicap. *Rev. de Asistență Socială*, 6,
- 77. Drozda-Senkowska, E. (1999). Psihologie socială experimentală. Iași: Polirom.
- 78. Druţu, I. (coord), (2002). *Studii şi cercetări în psihopedagogia specială*. Cluj-Napoca: Presa Universitară Clujeană.
- 79. Duckitt, J., Wagner, C., Plessis, I., Birum, I. (2002). The psychological bases of ideology and prejudice: Testing a dual process model. *Journal of Personality and Social Psychology*, 83, 75-93.
- 80. Eagly, A.H., Steffen, V.J. (1984). Gender stereotypes stem from the distribution of men and women into social roles. *Journal of Personality and Social Psychology*, 46, 735-754.
- 81. Erikson, E.H. (1950). *Youth and American Identity*. In C. Lemert, (2010) *Social Theory: The Multicultural Readings*, (pp. 334-337), Philadelphia: Westview Press.
- 82. Fischer, G.N. (1987). *Les concepts fondamentaux de la psychologie sociale*. Dunod, Paris: Press de l'Universite de Montreal.
- 83. Fiske, S.T. (1988). Compare and contrast: Brewer's dual process model and Fiske *et al's* continuum model. In Srull, T.K., Wyer, R. *Advances in social cognition* (vol.1), Hillsdale, New York: Lawrence Erlbaum.
- 84. Fitts, W.H., Warren, W. L. (1996). *Tennessee Self-Concept Scale: TSCS:2*. San Diego, CA: Western Psychological Services.

- 85. Ford, T.E., Stangor, C. (1992). The role of diagnosticity in stereotype formation-Perceiving group means and variances. *Journal of Personality and Social Psychology*, 63, 356-367.
- 86. Fraiberg, S. (1977). Insights from the blind. New York, Basic Books.
- 87. Fromm, E. (1974). The Art of Loving. Perennial Books Paperback.
- 88. Furth, H.G. (1971). Linguistic deficiency and thinking: Research with deaf subjects 1964-1969. *Psychological Bulletin*, 76, 58-72.
- 89. Gaertner, S.L., McLaughlin, J.P.(1983). Racial stereotypes: Associations and ascriptions of positive and negative characteristics. *Social Psychology Quarterly*, 46, 23-30.
- 90. Gaertner, S.L., Dovidio, J.F., Anastasio, A., Bachman, B., Rust, M. (1993). The common ingroup identity model. Recategorization and the reduction of intergroup bias. *European Review of Social Psychology*, 4, 1-26.
- 91. Gal, A. (2009). Protecția copiilor cu deficiențe prin educația integrată. In Lăscuş, V. (coord.) *Studii de pedagogie socială și asistență socială*, I, (pp. 55-87), Cluj-Napoca: Napoca Star.
- 92. Gal, A. (2009). Modalități de evaluare a stereotipurilor la copiii cu deficiență de auz. In Lăscuș, V. (coord.) *Studii de pedagogie socială și asistență socială*, I, (pp. 113-122), Cluj-Napoca: Napoca Star.
- 93. Gal, A. (2009). Implicații ale reprezentării sociale și atitudinilor față de copiii cu deficiențe senzoriale în formarea și dezvoltarea personalității acestora. In Lăscuș, V. (coord.) *Studii de pedagogie socială și asistență socială*, II, (pp.72-84), Cluj-Napoca: Napoca Star.
- 94. Gavreliuc, A. (2006). *De la relațiile interpersonale la comunicarea socială*. ediția a II-a, Iași: Polirom.
- 95. Gemelli, R.J. (1996). *Normal child and adolescent development*. Amer Psychiatric Pub Inc.
- 96. Gergan, K.J. (1971). The concept of self. Holt, New York: Rinehart and Winston.
- 97. Gervey, B.M., Chiu, C.Y., Hong, Y., Dweck, C.S. (1999). Differential use of person information in decisions about guilt vs. innocence: The role of implicit theories. *Personality and Social Psychology Bulletin*, 25, 17-27.
- 98. Gherguţ, A. (1999). Psihopedagogie specială. Iași: Polirom.
- 99. Ghergut, A. (2001). Psihopedagogia persoanelor cu cerințe speciale. Iași: Polirom.

- 100. Greenwald, A.G., McGhee, D.E., Schwartz, J.L.K. (1998). Measuring Individual Differences in Implicit Cognition: The Implicit Association Test. *Journal of Personality and Social Psychology*, 1998, 74, 6, 1464-1480.
- 101. Greenwald, A.G., Banaji, M.R. (1995). Implicit social cognition: Attitudes, self-esteem and stereotypes. *Psychological Review*, 102, 4-27.
- 102. Greenwald, A.G., Banaji, R., Rudman, A.L., Farnham, S.D., Nosek, B., Mellott, D.S. (2002, a). A unified theory of implicit attitudes, stereotypes, self-concept and self-esteem. *Psychological Review*, 109, 3-25.
- 103. Golu, P. (1993). Dinamica personalități. București: Geneze.
- 104. Goode, D. (1994). A World without words The social construction of children born deaf and blind. Philadelphia: Temple University Press.
- 105. Guimond, S., Dambrun, M., Michinov, N., Duarte, S. (2003). Does social dominance generate prejudice? Integrating individual and contextual determinants of intergroup cognitions. *Journal of Personality and Social Psychology*, 84, 697-721.
- 106. Hamachek, D.E. (1971). Encounters with the Self. New York.
- 107. Hamilton, D.L., Gifford, R. K. (1976). Illusory correlation in interpersonal perception: A cognitiv basis of stereotypic judgments. *Journal of Experimental Social Psychology*, 12, 392-407.
- 108. Hamilton, D.L., Rose, T.L. (1980). Illusory Correlation and the maintenance of Stereotipic Beliefs. *Journal of Personality and Social Psychology*, 39
- 109. Hamilton, D.L. (1981). *Cognitive processes in stereotyping and intergroup behaviour.* Hillsdale, New York:Erlbaum.
- 110. Hamilton, D.L., Sherman, S.J. (1989). Illusory correlations: Implications for stereotype theory and research. In D. Bar-Tal, C. F. Graumann, A. W. Kruglanski, W. Stroebe (Eds.), *Stereotyping and prejudice: Changing conceptions* (pp. 59-82). New York: Springer-Verlag.
- 101. Hancu, V. (2000). Psihologie, psihopedagogie specială pentru examene de definitivat și Grade didactice
- 111. Harter, S. (1983). Developmental perspectives on the self-system. In P. H. Mussen (Ed.), *Handbook of child psychology*; 4, Socialization, personality and social development. New York: Wiley.
- 112. Hastie, R., Kumar, P.A. (1979). Person memory: Personality traits as organizing principles in memory for behaviors. *Journal of Personality and Social Psychology*, 37, 25-38.

- 113. Hattie, J.(1992). Enhancing self-Concept. In John Hattie, *Self-concept*, Hillsdale, New York:Erlbaum.
- 114. Hewstone, M. (1990). The ultimate attribution error? A review of the literature on intergroup causal attribution. *European Journal of Social Psychology*, 20, 311- 335.
- 115. Hilton, J.L., Fein, S. (1989). The role of typical diagnosticity in stereotype-based Judgement. *Journal of Personality and Social Psychology*, 57, 2-11.
- 116. Hoffman, C., Hurst, N. (1990). Gender stereotypes: Perception or rationalization?. *Journal of Personality and Social Psychology*, 58, 197-208.
- 117. Hogg, M.A., Abrams, D. (1990). Social motivation, self-esteem and social identity. In Abrams, D., Hogg, M.A., *Social identity theory: Constructive and critical advances*, (pp. 28-47), New York: Springer-Verlag.
- 118. Iluţ, P. (1995). Structurile axiologice. Bucureşti: E.D.P.
- 119. Iluț, P. (1997). Abordarea calitativă a socioumanului. Iași: Polirom.
- 120. Iluţ, P. (2001). Sinele şi cunoaşterea lui. Teme actuale de psihosociologie. Iaşi: Polirom.
- 121. Iluţ, P. (2004). Valori, atitudini şi comportamente sociale Teme actuale de psihosociologie. Iaşi: Polirom.
- 122. Ivan, L. (2006). Stereotipuri, prejudecăți, discriminare socială. In S. Chelcea (coord.) *Psihosociologie: teorie și aplicații*, (pp. 185-203), București: Economică.
- 123. Jackson, L.A., Sullivan, L.A., Hodge, C.N. (1993). Stereotypes effects on attribution predictions and evaluations: No two social judgements are quite alike. *Journal of Personality and Social Psychology*, 65, 69-84.
- 124. Jahoda, G. (1988). Critical notes and reflections on "social representations". *European Journal of Social Psychology*, 18 (3), 195-209.
- 125. Jamaludin, Hj., Ahmad, Hj., Yusof, R., Kumar Abdullah, S. (2009). The Reliability and Validity of Tennessee Self Concept Scale (TSCS) Instrument on Residents of Drug Rehabilitation Center. *European Journal of Social Sciences*, 10, (3), 349-363.
- 126. James, W. (1890). The principles of psychology. I, New York.
- 127. Jodelet, D. (Ed.), (1989a). *Les représentations sociales*. Paris: Presses Universitaires de France.
- 128. Jones, E.E., Sigall, H. (1971). "The bogus pipeline: A new paradigm for measuring affect and attitude". *Psychological Bulletin*, 76, 349-364.

- 129. Jost, J.T. (2001). System justification theory as compliment, complement, and corrective to theories of social identification and social dominance. *Research Paper*, 1672, Stanford University.
- 130. Jost, J.T., Banaji, M.R. (1994). The role of stereotyping in system-justification and the production of false consciousness. *British Journal of Social Psychology*, 33, 1-27.
- 131. Jost, J.T., Burgess, D. (2000). Attitudinal ambivalence and the conflict between group and system justification motives in low status groups. *Personality and Social Psychology Bulletin*, 26, 293-305.
- 132. Jost, J.T., Thompson, E.P. (2000). Group-based dominance and opposition to equality as independent predictors of self-esteem, ethnocentrism and social policy attitudes among african Americans and European Americans. *Journal of Experimental Social Psychology*, 36, 209-232.
- 133. Jost, J.T., Burgess, D., Mosso, C.O. (2001). Conflicts of legitimation among self, group and system: The integrative potential of system justification theory. In Jost, J. T. Major, B. *The psychology of legitimacy: Emerging perspectives on ideology, justice and intergroup relations*, (pp. 363-390), New York: Cambridge University Press.
- 134. Jost, J.T., Pelham, B.W., Sheldon, O., Sullivan, B.N. (2003). Social inequality and the reduction of ideological dissonance on behalf of the system: Evidence of enhance system justification among the disadvantaged. *European Journal of Social Psychology*, 33, 13-36.
- 135. Jourard, S.M. (1963). *Personal adjustment: An approach through the study of healthy personality*. New York: Macmillan.
- 136. Jussim, L., Nelson, T.E., Manis, M., Soffin, S. (1995). Prejudice, Stereotypes and labeling effects: Sources of bias in person perception. *Journal of Personality and Social Psychology*, 68, 228-246.
- 137. Kahneman, D., Tversky, A. (1973). On the psychology of prediction. *Psychological Review*, 80, 237-25.
- 138. Katz, D., Braly, K. (1933). Racial stereotypes of one hundred college students. *Journal of Abnormal and Social Psychology*, 28, 280-290.
- 139. Kelley, H.H. (1967). Attribution theory in social psychology. In Levine, L., *Nebraska symposium on motivation*, Lincoln University of Nebraska Press.
- 140. Kim, H.S., Baron, R.S. (1988). Exercice and the illusory correlation: Does arousal heighten stereotypic processing?. *Journal of Experimental Social Psychology*, 24, 366-380.

- 141. Krosnick, J.A., Li, F., Lehman, D.R. (1990). Conversational convections order of information acquisition, and the effect of base rates and individuating information on social judgment. *Journal of Personality and Social Psychology*, 59, 140-1152.
- 142. Kruglanski, A.W., Freund, T. (1983). The freezing and unfreezing of lay-inferences: Effects of impressional primacy, ethnic stereotyping and numerical anchoring. *Journal of Experimental Social Psychology*, 19, 448-468.
- 143. Kunda, Z., Oleson, K.C. (1995). Maintaining stereotypes in the face of disconfirmation: Constructing grounds for subtyping deviants. *Journal of Personality and Social Psychology*, 68, 565-579.
- 144. LaBenne, W.D., Greene, B.I. (1969). *Educational implications of self-concept theory*. Pacific Palisades, California: Goodyear Pub. Co.
- 145. Leary, M.R., Downs, D.L. (1995). Interpersonal functions of the self-esteem motive: The self-esteem system as a sociometer. In M.H. Kernis, *Efficacy, agency, and self-esteem*, (pp. 123-144), New York: Plenum.
- 146. Lemaine, G. (1978). Social differentiation and social originality. *European Journal of Social Psychology*, 4, 17-52
- 147. Lelord, F., Andre, Ch. (1999). L'Estime de soi : s'aimer pour mieux vivre avec les autres. Editions Odile Jacob.
- 148. Lelord, F., Andre, Ch. (2003a). *Cum să ne exprimăm emoțiile și sentimentele*, București: Editura Trei.
- 149. Lelord, F., Andre, Ch. (2003b). *Cum să te iubești pe tine pentru a te înțelege mai bine cu ceilalți*. București: Editura Trei.
- 150. Leyens, J.Ph., Yzerbyt, V., Schadron, G. (1994). *Stereotypes and social cognition*. Londra: Sage Publication.
- 151. Leyens, J.Ph., Yzerbyt, V., Schadron, G. (1992). The social judgeability approch to Stereotypes. *European Review of Social Psychology*, 3.
- 152. Linville, P.W. (1982). The complexity, extremity effect and age-based stereotyping. *Journal of Personality and Social Psychology*, 42, 193-211.
- 153. Linville, P.W., Jones, E.E. (1980). Polarized appraisals of out-group members. *Journal of Personality and Social Psychology*, 38, 689-703.
- 154. Linville, P.W., Fischer, G.W., Salovey, P. (1989). Perceived distributions of the characteristics of in-group and out-group members empirical evidence and a computer simulation. *Journal of Personality and Social Psychology*, 57, 165-188.
- 135. Lorenzi-Cioldi, Doise, W. (1997). Identitate socială și identitate personală. În Bourhis,

- R., Leyens, J.Ph. (coord.), *Stereotipuri, discriminare și relații intergrupuri*, (pp.53-73), Iași: Polirom.
- 136. Lukoff, I. F., Whiteman, M. (1970). *The social sources of adjustment to blindness*. New York: American Foundation for the Blind.
- 137. Lungu, O. (2004). "Eul" în cogniția socială. In A. Neculau (coord.), *Manual de psihologie socială*, Ediția a II-a revăzută, (pp. 86-99), Iași: Polirom.
- 138. Manea, L. (2000). Protecția persoanelor cu handicap: de la instituționalizare la îngrijirea în comunitate. In E. Zamfir [coord.], *Strategii antisărăcie și dezvoltare comunitară*, București: Expert.
- 139. Mangold, S. (1982). Teaching reading via braille. In Mangold, S., A teachers guide to the special educational needs of blind and visually handicapped children, New York:

 American Foundation for the Blind.
- 140. Mannoni, P. (1998). Les représentations sociales. Paris: PUF.
- 141.Marsh, H. W., Craven, R. G., & Debus, R. (1998). Structure, stability, and development of young children's self-concepts: A multicohort-multioccasion study. *Child Development*, 69(4), 1030-1053.
- 142. Maslow, A. (1970). Motivation and Personality. New York: Cambridge.
- 143. Myers, D. (1992). *The pursuit of happiness: Who is happy and why*. William Marrow and Company Inc.
- 144. McCauley, C., Stitt, C.L. (1978). An individual and quantitative measure of stereotypes. *Journal of Personality and Social Psychology*, 82,1212-1241.
- 145. McInnes, J.M., Treffry, J.A. (2001). *Deaf-blind infants and children*. Canada: University of Toronto Press.
- 146. McGarty, C., Penny, R.E.C.(1988). Categorization, accentuation and social judgement. *British Journal of Social Psychology*, 27, 147-157.
- 147.Mayadas, N.S. (1972). Role expectations and performance of blind children: Practice and implications. *Education of the visually handicapped*, *4*, 2, 45-52
- 148. Mead, G.H. (1934). Mind, Self, and Society. Charles W. Morris.
- 149. Medin , D. L. (1989). Concepts and conceptual structure. *American Psychologist*, 44, 1469-1481.
- 150. Mercier, M., Bazier, G. (2001). Représentations sociales du handicap et de la mise au travail des personnes handicapées. *Manuel de psychologie des handicaps*, Pierre-Mardaga.
- 151. Mihu, A. (2002). Antropologie culturală. Cluj-Napoca: Dacia.

- 152. Miller, A.G. (1982). *The eye of the beholder: Contemporary issues in stereotyping.*New York: Praeger.
- 153. Moliner, P. (1996). Images et représentations sociales. De la théorie des représentations à l'étude des images sociales. Grenoble: PUG.
- 154. Morse, S., Gergen, K.I. (1970). Social comparison self-consistency and the concept of self. *Journal of Personality and Social Psychology*, 16, 148-156.
- 155. Morvan, J.S. (1990). Représentations des situations de handicaps et d'inadaptations: Itinéraire d'un concept et d'un objet de recherche. In J.-S. Morvan, H. Paicheler (Eds.), Représentations et handicaps. Vers une clarification des concepts et des méthodes (pp.77-96), Vanves Cedex: CTNERHI.
- 156.Moscovici, S. (1988). Notes towards a description of social representations. *European Journal of Social Psychology*, 18 (3), 211-250.
- 157. Moscovici, S. (1994). *Psihologia socială sau Maşina de fabricat zei*. Iași: Ed. Universității "Al. I.Cuza".
- 158. Moscovici, S. (1997). Fenomenul reprezentărilor sociale. In A. Neculau (Coord.), *Psihologia câmpului social. Reprezentările sociale* (ediția a II-a, pp. 15-75), Iași: Polirom.
- 159. Moscovici, S. (1998). Psihologia socială a relațiilor cu celălalt. Iași: Polirom.
- 160.Murphy, G.L., Medin, D.L. (1985). The role of theories in conceptual coherence. *Psychological Review*, 92, 289-316.
- 161. Neculau, A. (Coord.) (1996). Psihologie socială. Aspecte contemporane. Iași: Polirom.
- 162. Neculau, A. (Coord.) (1997). *Psihologia câmpului social. Reprezentările sociale*. Iași: Polirom.
- 163. Oaks, P.J., Turner. J.C (1990). Is limited information processing capacity the cause of social stereotyping? In W. Stroebe, M. Hewstone (Eds.) *European Review of Social Psychology*, 1, Wiley: Chichester.
- 164. Ostrom, T.M., Sedikides, C.(1992). Out-group homogeneity effect in natural and minimal groups. *Psychological Bulletin*, 112, 536-552.
- 165. Parish, Th. S., Dyck, N., Kappes, B.M. (1979). Stereotypes concerning normal and handicapped children. *Journal of Psychology*, 102, 63-70.
- 166. Park, B., Judd, C.M.(1990). Measures and models of perceived group variability. *Journal of Personality and Social Psychology*, 59, 173-191.
- 167. Poletti, R., Dobbs, B. (1998). L'estime de soi. Bernex/Geneve: Editions Jouvence.

- 168. Popescu, R. (2001). Acțiunile prelingvistice între copilul deficient de auz și părinți:impactul intervenției psihopedagogice precoce. Sibiu: Ed. Universității "Lucian Blaga".
- 169. Popescu, R. (2003). Problematica deficiențelor de auz. Sibiu: Psihomedia.
- 170. Potter, J., Litton, K. (1985). Some problems underlying the theory of social representations. *British Journal of Social Psychology*, 24 (2), 81-90.
- 171. Pufan, C. (1972). Probleme de surdo-psihologie. I, București: E.D.P.
- 172. Pufan, C. (1982). Probleme de surdo-psihologie. II, București: E.D.P.
- 173. Preda, V. (1992). Valoarea probei "Figura complexă Rey" în studierea memoriei operaționale vizuale și a structurării perceptiv-motorii a spațiului grafic la deficienții de intelect și la ambliopi. *Rev. de educație specială*, 1, 31-38.
- 174. Preda, V. (1993). Psihologia deficienților vizuali. Cluj-Napoca.
- 175. Preda, V. (1994). Funcționalitatea gândirii în condițiile deficienței vizuale. *Rev.de* educație specială, 1-2, 15-22.
- 176. Preda, V. (1999). *Intervenția precoce în educarea copiilor deficienți vizuali*. Cluj-Napoca: Presa Universitară Clujeană.
- 177. Preda, V. Sendrea, L., Cziker, R. (2002). *Psihopedagogia intervenţiei timpurii la copiii cu deficienţă vizuală*. Cluj-Napoca: Presa Universitară Clujeană.
- 178. Pyszczynski, T., Greenberg, J., Solomon, S. (1999). A dual-process model of defense against conscious and unconscious death-related thoughts: An extension of terror management theory. *Psychological Review*, 106, 835-845.
- 179.Quattrone, G.A. (1986). On the perception of a groups variability. In Worchel, S., Austin, W.G. *The psychologyof intergroup relations* (2nd ed), Chicago: Nelson-Hall.
- 180. Radu, I., Ilut, P., Matei, L. (1994). Psihologie socială. Cluj-Napoca: Ed.Exe S.r.l.
- 181. Robu, V. (2008). *Auto-stereotipul etnic la liceenii bârlădeni*. Lucrările celei de-a V-a ediții a Simpozionului Național Kreatikon, Iași: Performantica.
- 182. Rogers, C., Smith, M., Coleman, J. (1978). Social comparison in the classroom: The relation between academic achievement and self-concept. *Journal of Educational Psychology*, 70, 50-57.
- 183. Rondal, J.A., Comblain, A. (2001). *Manuel de psychologie des handicaps*. Bruxelles: Mardaga.
- 184. Rosenberg, M., (1965). *Society and the adolescent self-image*. Princeton: University Press.

- 185. Rosenberg, S., Nelson, C., Vivekanathan, P.S., (1968). A multidimensional approach to the structure of personality impressions. *Journal of Personality and Social Psychology*, 9, 283-294.
- 186. Ross, L., Lepper, M.R., Hubbard, M. (1975). Perseverance in self-perception: Biased attributional processes in the debriefing paradigm. *Journal of Personality and Social Psychology*, 32, 880-892.
- 187. Roth, W. (1973). Tiflologia psihologia deficienților vizuali. Cluj-Napoca: U.B.B.
- 188. Rothbar, M. (1981). Memory processes and social beliefs. In Hamilton, D.L., *Cognitive Processes in Stereotyping and Intergroup Bahaviour*, (pp. 145-181), New York: Hillsdale.
- 189.Rozorea, A. (1998). Deficiența de vedere. București: Pro Humanitate.
- 190. Rudman, L.A., Feinberg, J., Fairchild, K. (2002). Minority members implicit attitudes: automatic ingroup bias as function of group status. *Social Cognition*, 20, 294-320.
- 191. Sanbonmatsu, D.M., Akimoto, S.A., Gibson, B.D. (1994). Stereotype-based blocking in social explanation. *Personality and Social Psychology Bulletin*, 20, 71-81.
- 192. Schaller, M. (1992). In Group Favoritism and Statistical Reasoning in Social Inference Implications for Formation and Maintenance of Group Stereotypes. *Journal of Personality and Social Psychology*, 63, (1), 61-74.
- 193. Schadron, G., Yzerbyt, V., Leyens, J.Ph., Rocher, S. (1994). Jugeabilité sociale et stéréotypes: L'estimation de l'origine d'une impression comme déterminant de l'impact des stéréotypes dans le jugement social. *Revue Internationale de Psychologie Sociale*
- 194. Seca, J.M.(2001). Les representations sociales. Paris: Armand Colin, VUEF.
- 195. Sechrist, G.B., Stangor, Ch. (2001). Perceived consensus influences intergroup behaviour and stereotype accessibility. *Journal of Personality and Social Psychology*, 80, (4), 645-654.
- 196. Sherif, M. (1966). *Group conflict and cooperation: Their social psychology*. London: Routledge and Kegan Paul
- 197. Shevlin, M., O'Moore, A.M. (2000). Fostering positive attitudes reactions of mainstream pupils to contact with their counterparts who have severe/profund intellectual disabilities. *European Journal of Special Needs Education*, 15, (2), 206-217.

- 198. Sidanius, J., Levin, S., Pratto, F. (1996). Consensual social dominance orientation and its correlates within the hierarchical structure of American society. *International Journal of Intercultural Relations*, 20, 385-408.
- 199. Sidanius, J., Levin, S., Federico, C.M., Pratto, F. (2001). Legitimizing ideologies: The social dominance approach. In Jost, J. T., Major, B. *The psychology of legitimacy: Emerging perspectives on ideology, justice and intergroup relations,* (pp.307-331), New York: Cambridge University Press.
- 200. Sidanius, J., Pratto, F., Bobo, L.(1994a). Social dominance orientation and the political psychology of gender: A case of invariance?. *Journal of Personality and Social Psychology*, 67, 998-1011.
- 201. Sillamy, N. (2000). Dicționar de psihologie. București: Univers Enciclopedic.
- 202. Smith, E.R., Zarate, M. A. (1992). Exemplar-based model of social judgement. *Psychological Review*, 99, 3-21.
- 203. Srull, T.K. (1981). Person memory: Some tests of associative storage and retrieval Models. *Journal of Experimental Psycology: Human Learning and Memory*, 7, 440-463.
- 204. Stangor, C., Duan, C., (1991). Effects of multiple tasks demandes upon memory for information about social groups. *Journal of Experimental Psycology*, 27, 357-378.
- 205. Stangor, C., McMillan, D. (1992). Memory for expentancy-consistent and expentancy-inconsistent social information: A meta-analytic review of the social psychological and social developmental literatures. *Psychological Bulletin*, 111, 42-61.
- 206. Stănculescu, E. (2000). Abordarea sociocognitivă a stereotipurilor. In S. Chelcea (omagiu), *Stereotipuri, reprezentări și identitate socială*, (pp. 7-28), Pitești: Ed. Universitătii din Pitesti.
- 207. Stănică, I., Popa, M. (1994). *Elemente de psihopedagogia deficienților auditivi*. București: INPEIPH.
- 208. Stănică I., Popa, M., Popovici, D.V., Rozorea, A., Muşu, I. (1997). *Psihopedagogie specială deficiențele senzoriale*. București: ProHumanitate.
- 209. Stănică, I. (coord), (2001). *Psihopedagogie specială (Deficiențe senzoriale*). București: Pro Humanitate.
- 210. Stotland, E., Canon, L. K. (1972). *Social psychology: A cognitive approach*. Philadelphia: Saunders.
- 211. Stringer, C. (1991). L'emergence de l'homme moderne. Pour la Science, 160, 54-61.

- 212.Stroebe, W, Insko, C.A. (1989). Stereotypes, prejudice and discrimination. Changing conceptions in theory and research. In Bar-Tal D., Grauman, C.F., Kruglanski, A.W., Stroebe, W. Stereotypes and prejudice: Changing conceptions. New York: Springer
- 213. Sullivan, H. S. (1953). The interpersonal theory of psychiatry. New York: Norton.
- 214. Şchiopu, U., Verza, E. (1995). Psihologia vârstelor. Ciclurile vieții, București: E.D.P.
- 215. Ștefan, M. (2000). *Psihopedagogie specială- deficiențele de vedere*. București: ProHumanitate.
- 216. Tajfel, H., Wilkes, A. (1963). Classification and quantitative judgment. *British Journal of Psychology*, 54, 101-114.
- 217. Tajfel, H., Turner, J.C. (1979). An integrative theory of intergroup conflict. In W.G.Austin şi S. Worchel, *The social psychology of intergroup relations*, Belmont, CA: Wadsworth.
- 218. Tice, D.M., Baumeister, R.F., Hutton, D.G. (1989). Cognitive processes during deliberate self-presentation: How self-presenters alter and misinterpret the behavior of their interaction partners. *Journal of Experimental Social Psychology*, 25, 59-78.
- 219. Trifan, C.D. (2009), Stigmatizarea și marginalizarea socială. In Lăscuș, V. (coord.) *Studii de pedagogie socială și asistență socială*, II,(pp.126-138), Cluj-Napoca: Napoca Star.
- 220. Turner, J.C. (1982). Toward a cognitive redefinition of the social group. In H. Tajfel, *Social Identity and Intergroup Relations*, Cambridge: Cambridge University Press.
- 221. Turner, J.C. (1987). *Rediscovering the social group. A self categorization theory*. Oxford: Basil Blackwell.
- 222. Turliuc, M.N. (2004). *Imaginar, identitate și reprezentări sociale*. Iași: Ed. Univ. "Al.I. Cuza".
- 223. Tuttle, D. W., Thomas, Ch. C. (1984). *Self-esteem and adjusting with blindness The process of responding to life's demand.* U.S.A./Illinois: Publisher.
- 224. Verza, E. (1991). Dimensiunea personalității la handicapați. București: E.D.P.
- 225. Verza, E. (1999). Psihopedagogie specială. București: E.D.P.
- 226. Weber, R., Crocker, J. (1983). Cognitive processing in the revision of stereotypic Beliefs. *Journal of Personality and Social Psychology*, 45, 961-977.
- 227. Whisman, M.A., Kwon, P. (1993). Life stress and disphoria: The role of self-esteem and hopelessness. *Journal of Personality and Social Psychology*, 65, 1054-1060.
- 228. Wicklund, R.A., Brehn, J.W. (1976). *Perspectives on cognitive dissonance*. New York: Hillsdale.

- 229. Wigboldus, D.H.J., Dijksterhuis, A., Van Knippenberg, A. (2003). When stereotypes get in the way: Stereotypes abstruct stereotype-inconsistent trait inferences. *Journal of Personality and Social Psychology*, 84, 470-484.
- 230. Wigboldus, D.H.J., Semin, G.R., Spears, R. (2002). How do we communicate stereotypes Linguistic bases and inferential consequences. *Journal of Personality and Social Psychology*, 78, (1), 5-18.
- 231. Winter, L., Uleman, J.S. (1984). When are social judgements made? Evidence for spontaneousness of trait inferences. *Journal of Personality and Social Psychology*, 47, 237-252.
- 232. Wittenbrink, B., Gist, P., Hilton, J. (1994). *Tools for explanation: Stereotypes in a knowlegd-based approach to categorization*. University of Michigan.
- 233. Wright B.A., (1983). *Physical disability: A psychosocial approach*. 2nd, New York: Harper & Row.
- 234. Yzerbyt, V.; Leyens, J-Ph.; Schadron,G.; Rocher.S. (1994). Social judgeability: The impact of meta-information cues on the use of stereotypes. *Journal of Personality and Social Psychology*, 66, 48-55.
- 235.Yzerbyt, V., Schadron, G. (1997). Stereotipuri şi judecată socială. In Bourhis, R.I., Leyens, J.Ph. (coord), *Stereotipuri*, discriminare şi relaţii intergrupuri, (pp.97-123), Iaşi: Polirom.
- 236. Yzerbyt, V.Y., Rocher, S.J., Coul (1995). Fencing off the deviant: The role of cognitive resources in the maintenance of stereotypes. *Journal of Personality and Social Psychology*, 77, 449-462.
- 237. Yzerbyt, V., Schadron, G. (2002). *Cunoașterea și judecarea celuilalt, O introducere în cogniția socială*. Iași: Polirom.
- 238. Zlate, M. (1999). Psihologia mecanismelor cognitive. Iași: Polirom.
- 239. Zlate, M. (2000). *Introducere în psihologie*. Iași: Polirom.
- 240. Zukier, H. (1986). The paradigmatic and narrative models in goal-guided inference. In Sorrention, R. M., Higgins, E.T. (ed) *Handbook of motivation and cognition:* Foundations of social behavior, 1, (pp. 465-502), New York:Guilford Press.

Surse online:

241. Cracsner, C.E. (2009). Stigmatul etichetei sociale Implicații psihosociale ale manipulării reprezentărilor sociale. Printat la data de 25.03.2009, disponibil la http://www.e- şcoala.ro/psihologie

- 242. Reprezentări sociale și atitudini față de persoanele cu deficiențe/dizabilități. Printat la data de 22.07. 2011, disponibil la http://www.scritube.com/profesor-scoala/
- 243. Saville, E. (2008), A study of self concept issues in hearing children of deaf adults. accesat la data de 17.06.2011, disponibil la http://www.codaaustralia.com/index.php/research-and-articles/category/.